

© 2015 The Author(s). Journal compilation © 2015 REABIC

# Open Access

## Research Article CORRECTED PROOF

# It was only a matter of time: occurrence of *Caulerpa taxifolia* (Vahl) C. Agardh var. *distichophylla* (Sonder) Verlaque, Huisman and Procaccini in the Maltese Islands (Chlorophyta, Ulvophyceae, Caulerpaceae)

Patrick J. Schembri<sup>1\*</sup>, Jacqueline Barbara<sup>1</sup>, Alan Deidun<sup>2</sup>, Edwin Lanfranco<sup>3</sup> and Sandro Lanfranco<sup>1</sup>

E-mail: patrick.j.schembri@um.edu.mt (PJS), jacqueline.barbara@um.edu.mt (JB), alan.deidun@um.edu.mt (AD), edwin.lanfranco@um.edu.mt (EL), sandro.lanfranco@um.edu.mt (SL)

Received: 18 August 2014 / Accepted: 24 November 2014 / Published online: 15 December 2014

Handling editor: Darren Yeo

#### **Abstract**

A new alien species of *Caulerpa*, corresponding morphologically to *Caulerpa taxifolia* (Vahl) C. Agardh var. *distichophylla* (Sonder) Verlaque, Huisman and Procaccini, already known from Turkey, Sicily, and Cyprus, was first discovered in Malta in June 2013. The original record was of but a few fronds, and surveys made during winter at the same site did not locate any plants. A survey conducted during July 2014, however, located two patches of the alga occupying a total area of ca 125m² in the 4–6m depth range, with a mean frond density of 276.3 (± 51.21 SD) per m². Also in July 2014, two patches with a total of 520 fronds in an area of 0.37m² at 14–15m depth were found at a second site ca 7.4 km along-coast distance from the first site. The alien algae formed part of a photophilic assemblage growing on rock in clearings adjacent to *Posidonia oceanica* (Linnaeus) Delile stands. The most likely source of the Maltese populations is Sicily, and the most likely vector is recreational and/or commercial shipping.

Key words: alien species, invasive species, Malta, Sicily, Caulerpa cylindracea, photophilic algae, Posidonia oceanica

#### Introduction

The genus Caulerpa within the family Caulerpaceae includes coenocytic chlorophytes with stolons that spread horizontally over the substratum, anchored by means of rhizoids. At intervals, the stolons give rise to upright photosynthetic fronds. The AlgaeBase database currently lists some 92 taxonomically valid taxa at specific and infraspecific level within the genus (Guiry 2014); however, the taxonomy is confused as a number of species complexes exist, and some species have variable morphology that is determined primarily by environmental conditions. The genus has a pan-tropical/pan-subtropical distribution with highest species richness in southern Australia (Guiry 2014); a few species occur in temperate waters including the two indigenous Mediterranean species, C. prolifera (Forsskål) J.V. Lamouroux, and *C. ollivieri* Dostál, which may, however, be a dwarf ecotype of *C. prolifera* (UNEP/IUCN/GIS Posidonie 1990).

In the Mediterranean, Caulerpa achieved great notoriety when, in 1984, the alien species Caulerpa taxifolia (Vahl) C. Agardh was reported from inshore waters off Monaco, apparently an escape from the aquaria of the local Oceanographic Museum (Meinesz and Hesse 1991; Jousson et al. 1998). From Monaco, this aquarium strain, which was subsequently shown to be genetically different from the ancestral wild-type native to northeastern Australia (Meusnier et al. 2004), spread westwards (France, Spain, the Balearic Islands) and eastwards (Italy, Croatia) as well as south to Tunisia (Meinesz et al. 2001). The Tunisian population seems to represent a second, independent, introduction (Meusnier et al. 2004). Dramatically dubbed the 'killer alga' by the media because of

<sup>&</sup>lt;sup>1</sup>Department of Biology, University of Malta, Msida MSD2080, Malta

<sup>&</sup>lt;sup>2</sup>Physical Oceanography Unit, University of Malta, Msida MSD2080, Malta

<sup>&</sup>lt;sup>3</sup>Institute of Earth Systems, University of Malta, Msida MSD2080, Malta

<sup>\*</sup>Corresponding author

its invasive nature and because of concern about its potential displacement, or at least degradation, of indigenous Mediterranean species, especially seagrass (Meinesz 1999; see review by Boudouresque et al. 2009), this species gave rise to both public interest on the impact of alien species on native ecosystems, and to scientific research on its origin, ecology and impact as well as on methods of control. Paradoxically, the sudden spread of a second introduced species of Caulerpa in the early 1990s, Caulerpa racemosa (Forrskål) J. Agardh, did not generate much public interest although it was even more invasive than C. taxifolia, and spread much further and faster, and it had the potential for as much, if not more, environmental impact (Verlaque et al. 2000; Verlaque et al. 2004; Piazzi et al. 2005; Klein and Verlaque 2008; Boudouresque et al. 2009). Although Caulerpa racemosa had been present in the Mediterranean since the 1920s, Verlaque et al. (2000) showed that the invasive strain was different from the previously recorded populations, and Verlague et al. (2003) eventually identified this invasive strain as Caulerpa racemosa var. cylindracea (Sonder) Verlaque, Huisman and Boudouresque. This taxon was recently elevated to specific rank as Caulerpa cylindracea Sonder, on the basis of molecular and morphological evidence (Belton et al. 2014). The originally present Mediterranean strains of Caulerpa racemosa, referred to by Verlaque et al. (2000) and subsequent authors as C. racemosa var. turbinata (J. Agardh) Eubank + var. uvifera (C.Agardh) J. Agardh, and as C. racemosa var. lamourouxii (Turner) Weber-van Bosse f. requienii (Montagne) Weber-van Bosse, were respectively assigned by Belton et al. (2014) to a species for which the oldest available name is Caulerpa chemnitzia (Esper) J. V. Lamouroux, and to Caulerpa lamourouxii (Turner) C.Agardh, which was reinstated as a full species.

In addition to these taxa, two additional, alien, species of *Caulerpa* have been reported from the Mediterranean: *Caulerpa mexicana* Sonder ex Kützing, limited to the coasts of Israel, Lebanon, Syria and Turkey; and *C. scalpelliformis* (Brown ex Turner) C. Agardh, with a similar distribution but also with isolated records from Egypt and Turkey (Ukabi et al. 2012; Verlaque et al. in press). Both *C. mexicana* and *C. scalpelli-formis* are actually species complexes (Belton et al. 2014) but the Mediterranean strains have not yet been genetically characterised.

In 2006, a gracile form of *Caulerpa taxifolia* was reported from the Gulf of Iskenderun,

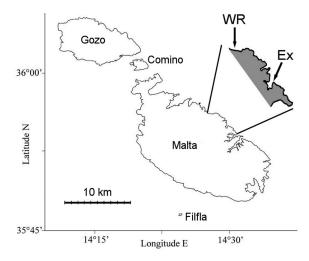
southeast Turkey (Cevik et al. 2007), and a year later the same form was recorded from the coasts of Sicily (Cormaci and Furnari 2009; Meinesz et al. 2010); more recently it has been found in Cyprus (Cicek et al. 2013). Morphological and molecular studies have shown this gracile form to be different from the aquarium strain of Caulerpa taxifolia, and very close to the Australian species, Caulerpa distichophylla Sonder (Jongma et al. 2013); however, molecular analysis of Caulerpa distichophylla and Caulerpa taxifolia only revealed slight genetic differences between the two, leading Jongma et al. (2013) to consider Caulerpa distichophylla as a gracile variety of Caulerpa taxifolia and to propose the name Caulerpa taxifolia (Vahl) C. Agardh var. distichophylla (Sonder) Verlaque, Huisman and Procaccini.

Caulerpa taxifolia var. distichophylla appears to have been introduced into the Mediterranean from southwestern Australia and, unlike the already present aquarium strain of Caulerpa taxifolia, it seems to be limited by winter temperatures of less than 15°C (Jongma et al. 2013). Sicily, therefore, seems to represent the westward and northern limit of spread of C. t. var. distichophylla (Jongma et al. 2013; Musco et al. 2014). Obviously, there are no thermal limits to its spread southwards and here we record such a range extension to the Maltese Islands, which now represents the southernmost station for this relatively new alien species in the Mediterranean.

We were alerted to the presence of this species when, during surveys made in the summer of 2013 to monitor selected invasive alien species, including *Caulerpa cylindracea*, in Maltese marine protected areas (MPAs) (MEPA 2013) as part of an IUCN sponsored project (Otero et al. 2013), six fronds of a gracile *Caulerpa* previously unknown from the Maltese Islands were collected together with other algae from a site on the northeast coast of the island of Malta.

### Material and methods

Systematic surveys for the gracile *Caulerpa* were conducted during November 2013, January 2014, and July 2014 at the site where the original specimen of this species was collected in June 2013, the White Rocks area on the northeast coast of the island of Malta (Figure 1), as well as in adjacent areas along the same shore. A second site at Exiles in Sliema, also on the northeast coast of the island of Malta and at some 7.4 km along-coast distance from the White Rocks site



**Figure 1.** Map of the Maltese islands showing the location of the two sites where *Caulerpa taxifolia* var. *distichophylla* was found. Ex, Exiles; WR, White Rocks.




Figure 2. Caulerpa taxifolia var. distichophylla collected from Exiles, Sliema.

(3.9 km linear distance) (Figure 1) (where small patches were reported in July 2014) was also surveyed.

Shore-normal belt transects spaced 5 m apart were laid out from the shore to a distance of 50 m and SCUBA divers swam along the transects looking for the alga. When patches of the alga were uncountered, the approximate diameter of the patch (the distance between the extreme peripheral fronds) was measured using an underwater tape-measure and the density of fronds was estimated, either by counting all the fronds present in the patch if the patch was small, or by counting the fronds present in 20 cm × 20 cm quadrats placed randomly on the patch.

Specimens of the gracile *Caulerpa* and the accompanying flora were collected and transported fresh to the laboratory for examination. Underwater photographs were also taken.

The morphometry of the specimens was described through measurement of the diagnostic structural features used by Jongma et al. (2013) to characterise specimens from Sicily. The diagnostic features of a sample of specimens from each site were captured in photographs and micrographs and subsequently measured using the Measurement Tool of ImageJ v. 1.46r (Rasband 1997–2012).

Voucher specimens of plants from both Maltese sites have been deposited in the herbarium of the Department of Biology, University of Malta, as dry and wet-preserved material.

## Results

The gracile *Caulerpa* was originally found in a transect at White Rocks (Table 1) and was collected specifically because it co-occurred with *Caulerpa cylindracea* but was obviously different from the latter. No other specimens of the gracile *Caulerpa* were collected from other transects in the White Rocks area or in other Maltese MPAs during these surveys.

The White Rocks site (Figure 1) was specifically searched for the gracile *Caulerpa* on three other occasions: 24 November 2013, 04 January 2014 and 19 July 2014; the species was only found during the last of these surveys when two patches were located (Table 1). Independently of these surveys, a gracile *Caulerpa* was reported from the 'Exiles' area, Sliema (Figure 1) on 09 July 2014, and dedicated surveys in this area were made on 16 July 2014 (Table 1).

Plants from all sites listed in Table 1 were examined in the laboratory and measured (Table 2). The Maltese plants (Figure 2) had the following characteristics.

Thalli green; stolons slender, creeping, 0.30-0.84 mm in diameter (mean:  $0.60\pm0.12$  SD); rhizoidal pillars 0.63-3.48 mm long (mean:  $1.65\pm0.78$ ); fronds simple, erect 5.90-170.33 mm long (mean:  $34.32\pm32.08$ ) and 3.60-1.25 mm wide (mean:  $1.95\pm0.48$ ), feather-like; rachis 0.28-0.68 mm wide (mean:  $0.50\pm0.09$ ), with opposite distichous pinnules; pinnules 0.74-2.04 mm long (mean:  $1.13\pm0.27$ ) and 0.25-0.46 mm wide (mean:  $0.38\pm0.05$ ).

Morphologically the Maltese plants fall within the morphometric range of *Caulerpa taxifolia* var. *distichophylla* given by Jongma et al. (2013);

<b>Table 1.</b> Occurrence and characteristics of <i>Caulerpa taxifolia</i> var. <i>distichophylla</i> patches in the Maltese Islands	Table 1. Occurrence and	l characteristics of Caule	rpa taxifolia var. distich	hophylla patches	in the Maltese Islands.
---	-------------------------	----------------------------	----------------------------	------------------	-------------------------

Locality	Coordinates of shore end of transect	Date	Linear distance of patch from shore (m)	Depth range of patch (m)	Dimension of patch	Standardized frond density (N/m²)
White Rocks	35°56'31.64"N 14°27'18.78"E	11 June 2013	30	3.6	Not recorded.	30 (estimated; no quadrat counts)
White Rocks	35°56'14.05"N 14°27'47.46"E	19 July 2014	35	4.5	$13.2\times2.8m$	235.0 (± 21.25 SD)
White Rocks	35°56'15.26"N 14°27'47.13"E	19 July 2014	44	5.5	$22.0\times4.0m$	317.5 (± 24.75 SD)
Exiles, Sliema	35°55'14.31"N 14°29'56.98"E	16 July 2014	190	14.5	$0.50\times0.50m$	340 (all fronds in patch counted)
Exiles, Sliema	35°55'13.76"N 14°29'56.14"E	16 July 2014	165	15.0	$0.35\times0.35m$	180 (all fronds in patch counted)

**Table 2.** Means and associated standard deviation of morphometric parameters measured for specimens of *Caulerpa taxifolia* var. *distichophylla* from Maltese sites, with the range of the same parameters for the population from Punta Braccetto, Sicily, Italy, as reported by Jongma et al. (2013). All values are in mm.

	Character						
Locality	Stolon diameter	Rhizoidal pillar length	Frond height	Frond width	Rachis width	Pinnule length	Pinnule width
White Rocks transect 1 35°56'14.05"N 14°27'47.46"E	$0.58 \pm 0.07$	1.91 ±1.07	19.54 ±6.67	1.84 ±0.39	0.50 ±0.09	1.01 ±0.21	0.37 ±0.06
White Rocks transect 2 35°56'15.26"N 14°27'47.13"E	$0.67 \pm 0.10$	$1.55 \pm 0.39$	$28.27 \pm 9.38$	$1.70 \pm 0.26$	0.51 ±0.05	1.03 ±0.11	$0.40 \pm 0.02$
Exiles, Sliema 35°55'13.76"N 14°29'56.14"E	$0.47 \pm 0.15$	$1.28 \pm 0.58$	99.11 ±53.57	2.37 ±0.20	$0.62 \pm 0.05$	1.28 ±0.11	$0.35 \pm 0.03$
Sicily	0.5 - 1.10	0.1-0.5	10 (maximum)	2.0-4.0	0.5-1.0	1.0-3.0	0.2 - 0.5

no statistically significant differences were found between measurements made of the Maltese specimens and those reported by these authors (One-Way ANOSIM, P > 0.05). However, while specimens from the two White Rocks patches were not significantly different from one another, both differed significantly from the Exiles specimens (One-Way ANOSIM, P < 0.05), and 97% of the difference was due to frond height (SIMPER), the White Rocks plants having shorter fronds than the Exiles plants.

All presently known Maltese stations for *C. taxifolia* var. *distichophylla* are in the shallow infralittoral (3–15 m depth) zone. At both White Rocks and at Exiles, the alga formed part of photophilic assemblages growing on a gently sloping rocky seabed with a thin veneer of sediment and colonised by sparse *Posidonia oceanica* (Linnaeus) Delile meadows or scattered clumps of the seagrass (Figure 3). These assemblages

occurred within clearings of varying size between the seagrass stands; the clearings were larger at White Rocks than at Exiles (Figure 4). At Exiles, the clearings with *C. taxifolia* var. *distichophylla* were located within 10m from the transition between the seagrass meadow and the unvegetated sandy seabed. The following macrophytes were present in the same assemblage as *C. taxifolia* var. *distichophylla* (E = Exiles; WR = White Rocks):

# Fucophyceae

Cystoseira foeniculacea (L.) Greville f. tenuiramosa (Ercegovic) A. Goméz Garreta, M.C. Barceló, M.A. Ribera and J. Rull Lluch [WR]


Dictyopteris polypodioides (A.P. De Candolle)

J.V. Lamouroux [E, WR]

Dictyota linearis (C. Agardh) Greville [E, WR]

Dictyota mediterranea (Schiffner) G. Furnari [WR]

Padina pavonica (L.) Thivy [E, WR]



**Figure 3.** Assemblage of shallow infralittoral photophilic algae with *Caulerpa taxifolia* var. *distichophylla* from the White Rocks site, northeastern Malta.



**Figure 4.** Habitat of *Caulerpa taxifolia* var. *distichophylla* at White Rocks, northeastern Malta. The algae occurred within assemblages of photophilic algae adjacent to stands of *Posidonia oceanica* on rock at depths of 4-6m.

## Ulvophyceae

Anadyomene stellata (Wulfen) C.Agardh [WR]
Caulerpa cylindracea Sonder [E, WR]
Cladophora cf. nigrescens Zanardini ex
Frauenfeld [WR]
Dasycladus vermicularis (Scopoli) Krasser [WR]

Flabellia petiolata (Turra) Nizamuddin [E]

## Rhodophyceae

Jania rubens (L.) J.V. Lamouroux [E, WR] Peyssonnelia sp. [E] Sphaerococcus coronopifolius Stackhouse [E] Unidentified non-geniculate coralline alga [WR]

#### Discussion

Morphologically, the gracile Caulerpa from Malta has the same characteristics as C. t. var. distichophylla from Sicily and fits within the range of variation for all structures measured by Jongma et al. (2013); we are confident that the Maltese plants belong to this taxon. Within the Maltese Islands, the morphometric differences between plants from the two collection sites could be due to environmental differences. In Sicily, Musco et al. (2014) noted *C. taxifolia* var. distichophylla from shallow water to have longer fronds in shaded conditions then when exposed to full light. We have observed a similar phenomenon in Maltese C. cylindracea where plants in shallow water have short fronds that grow longer, and more distichous, with depth (personal observations).

Caulerpa taxifolia var. distichophylla was first recorded from a very limited area at White Rocks where it had an extremely low frond density, which was so sparse as to suggest a single individual. This patch could not be located again in subsequent surveys, which suggests that the fronds at least may only be seasonally present. Since at White Rocks C. taxifolia var. distichophylla co-occurred and was admixed with C. cylindracea, which was abundant, it is quite likely that the former species may have persisted as stolons, which are not distinguishable in the field from those of its congener. Compared to the first record in June 2013, the second record at White Rocks is remarkable for the much larger area covered and the high frond density, as well as the occurrence of two patches, albeit in close proximity. This suggests that the species is spreading at White Rocks, either by extension of existing stolons or by new colonisation through fragmentation, possibly during the winter months.

At Exiles, both patches of *C. taxifolia* var. *distichophylla* occupied a limited area and had a reduced frond density, again suggesting that each may represent a single plant. However, the patches were distant from each other, suggesting independent colonisation. Moreover, the Exiles site is about 7.4 km along-coast distance from the White Rocks site, which may indicate the

presence of unknown source populations rather than connectivity between the two sites.

Caulerpa taxifolia var. distichophylla may have been present in Malta earlier than the first sighting in 2013. In spite of its distinctive morphology which is dissimilar from any other indigenous species, the diminutive size of the fronds (maximum length measured by us: 170.3 mm; mean: 36.4±35.5 SD mm) and the fact that the plant grows embedded within dense assemblages of taller-growing algae, makes it very difficult to spot, even when specifically being searched for.

It is interesting to note that at White Rocks, C. cylindracea was abundant and growing vigorously during the winter but had regressed during the summer, when, conversely, C. taxifolia var. distichophylla started showing strong growth. Caulerpa cylindracea was first found in Malta in 1997 (Borg et al. 1997), and by the mid-2000s had spread along almost the entire coast of the Maltese Islands, in places forming abundant populations (Mifsud and Lanfranco 2007); from 2006, these populations regressed and the plant practically disappeared from some coastal sites where it was previously common (Barbara and Borg 2013), only to reappear again in some sites in the past two years (authors' personal observations; J.A. Borg, personal communication). Moreover, on a regional scale, the aquarium strain of C. taxifolia currently seems to be in regression in many areas (Meinesz et al. 2010). It seems that inter- and intra-annual cycles of growth and regression are a common feature of these invasive species in the Mediterranean and it remains to be seen what patterns will be shown by C. taxifolia var. distichophylla.

So far *C. taxifolia* var. *distichophylla* in Malta is only known from two sites where it occupies very small areas and has a low frond density. This is in contrast with the situation in Sicily, where the invader is known from ca. 25 km of coastline in the original area of colonisation (Punta Braccetto, SE Sicily; Jongma et al. 2013), and from four additional sites along the southeastern coast of the island from Mazara del Vallo to Capo Passero; it is also known from a single site on the northern (Tyrrhenian) coast (see map in Fig. 1 of Musco et al. 2014). At most of these sites, the alien has a high cover (> 50%) in some habitats, especially at the periphery of *Posidonia oceanica* meadows (Musco et al. 2014).

In both Malta and Sicily, *C. taxifolia* var. *distichophylla* occurs in shallow water close to the shore, admixed with assemblages of photophilic

algae including C. cylindracea. In Malta C. taxifolia var. distichophylla has so far only been found on rocky bottoms occupying spaces between stands of Posidonia oceanica. In Sicily this species occurs on rocky and sandy bottoms as well as on artificial substrata, and is particularly abundant on matte at the periphery of Posidonia oceanica meadows, the latter appearing to be a preferred habitat (Jongma et al. 2013; Musco et al. 2014). No Posidonia matte occurs at the sites colonised by C. taxifolia var. distichophylla in Malta, and while this species occurs in close proximity to Posidonia oceanica meadows or stands, it does not occur within the meadows, suggesting that at present there is no spatial overlap between the two. The vigorous growth of the accompanying photophilic assemblage and the sparse cover of C. taxifolia var. distichophylla indicates that at present at least, other than a possible limited competition for space, the alien species has had little obvious impact on the previously resident assemblages, which also include the invasive C. cylindracea.

In the Mediterranean C. taxifolia var. distichophylla is a recent introduction, or series of introductions, from Australia. At Punta Braccetto in Sicily, Jongma et al. (2013) found plants that clustered in different clades, suggesting independent introductions from outside the Mediterranean and from the already established population in Turkey. The original introduction into the Mediterranean seems likely to have been due to the aquarium trade or shipping, although more likely the former (Cevik et al. 2007; Jongma et al. 2013). Within the Mediterranean, transport by currents or shipping or with fishing gear have been suggested to spread the alga (Musco et al. 2014). For the Maltese populations, the most likely source of the new colonisers is Sicily and the most likely vector is recreational and/or commercial shipping. The southern coast of Sicily is slightly less than 100 km directly north of the shores where C. taxifolia var. distichophylla was found in Malta and there is a regular, and at times heavy, two-way traffic of pleasure craft and other vessels between the two islands; it is also relevant to note that most yacht marinas and harbours in Malta are situated along the northeastern

By most definitions, *C. taxifolia* var. *disti-chophylla* is invasive in Sicily where it is not only established, but is also extending its range and has had significant ecological impact on the ecosystems it has colonised; moreover, it has also affected fishing activities and therefore also

has pest status (Musco et al. 2014). In Malta, it seems that this species is in its initial stages of colonisation. While it has not yet become invasive or seems to have had any large ecological (or economic) impact, the situation needs to be very carefully monitored, and management of the species considered, especially since, like the aquarium strain of C. taxifolia, C. taxifolia var. distichophylla seems to readily propagate clonally by fragmentation. The shallow water stations where it has been found offer great potential for the alga to be ripped off the bottom by boat anchors and chains, propellers or winter storms and therefore for the species to spread. Any management measures, however, need to take into account the ease with which the alga propagates through fragmentation, lest management actions themselves inadvertently lead to spreading of the invader.

## Acknowledgements

The initial record of the alien alga was made by divers participating in the MEDPAN North Programme co-financed by the European Union's Programme MED and by the Malta Environment and Planning Authority (MEPA). Partial funding was received from the CIESM's project 'Tropical signals' supported by the Prince Albert II of Monaco Foundation. We are grateful to Ms Marie Louise Bajada (MEPA) for providing information on the MEDPAN North surveys, to Mr Reno Micallef and Mr Jason Fabri for assistance during the surveys carried out at White Rocks and Exiles, respectively, and to Ms Veronica Farrugia Drakard (Department of Biology, University of Malta) for identification of accompanying algae and for measuring specimens. This paper benefitted from the critical review of an earlier draft by two anonymous referees and by Dr Darren Yeo Chong Jinn.

#### References

- Barbara J, Borg JA (2013) Now you see it, now you don't:

  presence of Caulerpa racemosa var. cylindracea
  (Chlorophyta, Caulerpales) in the Maltese islands. Rapport
  du Congrès de la Commission Internationale pour
  l'Exploration Scientifique de la Mer Méditerranée 40: 675
- Belton GS, Prud'homme van Reine WF, Huisman JM, Draisma SGA, Gurgel CFD (2014) Resolving phenotypic plasticity and species designation in the morphologically challenging Caulerpa racemosa–peltata complex (Chlorophyta, Caulerpaceae). Journal of Phycology 50: 32–54, http://dx.doi.org/10.1111/jpy.12132
- Borg JA, Micallef SA, Pirotta K, Schembri PJ (1997) Report on a survey of the marine infralittoral habitats and benthic assemblages in the Qawra/Dwejra area (Gozo). Stage I. Malta University Services Ltd., Msida, Malta, 70 pp + Figs 1–9
- Boudouresque CF, Bernard G, Pergent G, Shili A, Verlaque M (2009) Regression of Mediterranean seagrasses caused by natural processes and anthropogenic disturbances and stress: a critical review. *Botanica Marina* 52: 395–418, http://dx.doi.org/10.1515/BOT.2009.057
- Cevik C, Yokes B, Cavas L, Erkol L, Derici OB, Verlaque M (2007) First report of *Caulerpa taxifolia* (Bryopsidales, Chlorophyta) on the Levantine coast (Turkey, Eastern Mediterranean). *Estuarine, Coastal and Shelf Science* 74: 549–556, http://dx.doi.org/10.1016/j.ecss.2007.05.031

- Ciçek BA, Kurt O, Taskin E, Öztürk M (2013) First report of Caulerpa taxifolia var. distichophylla (Sonder) Verlaque, Huisman and Procaccini (Caulerpaceae, Chlorophyta) from Northern Cyprus. Rapport du Congrès de la Commission Internationale pour l'Exploration Scientifique de la Mer Méditerranée 40: 600
- Cormaci M, Furnari G (2009) Progetto ISPRA. Realizzazione ed aggiornamento delle schede tassonomiche delle specie non indigene di taxa vegetali: aggiornamento ed implementazione dei records e delle segnalazioni delle stesse specie, ove presenti, nel mar Mediterraneo e nei mari Italiani, aggiornamento e studio critico della letteratura. Aggiornamento dei dati già in possesso dell'ISPRA (ex ICRAM): macrofitobenthos. Rapporto del Dipartimento di Botanica dell' Università di Catania, Catania, Italy, 14 pp
- Guiry MD in Guiry MD, Guiry GM (2014) AlgaeBase. Worldwide electronic publication, National University of Ireland, Galway. http://www.algaebase.org (Accessed 20 July 2014)
- Jongma DN, Campo D, Dattolo E, D'Esposito D, Duchi A, Grewe P, Huisman J, Verlaque M, Yokes MB, Procaccini G (2013) Identity and origin of a slender *Caulerpa taxifolia* strain introduced into the Mediterranean Sea. *Botanica Marina* 56: 27–39, http://dx.doi.org/10.1515/bot-2012-0175
- Jousson O, Pawlowski J, Zaninetti L, Meinesz A, Boudouresque CF (1998) Molecular evidence for the aquarium origin of the green alga *Caulerpa taxifolia* introduced to the Mediterranean Sea. *Marine Ecology Progress Series* 172: 275– 280, http://dx.doi.org/10.3354/meps172275
- Klein J, Verlaque M (2008) The Caulerpa racemosa invasion: a critical review. Marine Pollution Bulletin 56: 205–225, http://dx.doi.org/10.1016/j.marpolbul.2007.09.043
- Meinesz A (1999) Killer Algae. University of Chicago Press, Chicago, 360 pp
- Meinesz A, Belsher T, Thibaut T, Antolic B, Mustapha KB, Boudouresque CF, Chiaverini D, Cinelli F, Cottalorda JM, Djellouli A, El Abed A, Orestano C, Grau AM, Ivesa L, Jaklin A, Langar H, Massuti-Pascual E, Peirano A, Tunesi L, de Vaugelas J, Zavodnik N, Zuljevic A (2001) The introduced green alga Caulerpa taxifolia continues to spread in the Mediterranean. Biological Invasions 3: 201–210, http://dx.doi.org/10.1023/A:1014549500678
- Meinesz A, Chancollon O, Cottalorda JM (2010) Observatoire sur l'expansion de *Caulerpa taxifolia* et *Caulerpa racemosa* en Méditerranée: campagne Janvier 2008 Juin 2010. E.A. 4228. ECOMERS, Université Nice Sophia Antipolis, Nice, France, 50 pp
- Meinesz A, Hesse B (1991) Introduction et invasion de l'algue tropicale *Caulerpa taxifolia* en Méditerranée Nord occidentale. *Oceanologica Acta* 14(4): 415–426
- MEPA [Malta Environment and Planning Authority] (2013) Monitoring of invasive alien species in the Maltese marine protected areas. Report of surveys June 2013. Malta Environment and Planning Authority, Floriana, Malta, 19 pp
- Meusnier I, Valero M, Olsen JL, Stam WT (2004) Analysis of rDNA ITS1 indels in *Caulerpa taxifolia* (Chlorophyta) supports a derived, incipient species status for the invasive strain. *European Journal of Phycology* 39: 83–92, http://dx.doi.org/10.1080/09670260310001646531
- Mifsud C, Lanfranco E (2007) Caulerpa racemosa (Chlorophyta, Caulerpales) in the Maltese Islands (Central Mediterranean). In: Proceedings of the Third Mediterranean Symposium on Marine Vegetation. Marseilles, France 27-29 March 2007. Regional Activity Centre for Specially Protected Areas, Tunis, Tunisia, pp 285–287
- Musco L, Andaloro F, Mikac B, Mirto S, Vega Fernandez T, Badalamenti F (2014) Concern about the spread of the invader seaweed *Caulerpa taxifolia* var. *distichophylla* (Chlorophyta: Caulerpales) to the Western Mediterranean. *Mediterranean Marine Science* 15(3): 532–538

- Otero M, Cebrian E, Francour P, Galil B, Savini D (2013) Monitoring marine invasive species in Mediterranean marine protected areas (MPAs): A strategy and practical guide for managers. IUCN, Malaga, Spain, 136 pp
- Piazzi L, Meinesz A, Verlaque M, Akcali B, Antolić B, Argyrou M, Balata D, Ballesteros E, Calvo S, Cinelli F, Cirik S, Cossu A, D'Archino R, Djellouli SA, Javel F, Lanfranco E, Mifsud C, Pala D, Panayotidis P, Peirano A, Pergent G, Petrocelli A, Ruitton S, Zŭljević A, Ceccherelli G (2005) Invasion of Caulerpa racemosa var. cylindracea (Caulerpales, Chlorophyta) in the Mediterranean Sea: an assessment of the early stages of spread. Cryptogamie, Algologie 26: 189–202
- Rasband WS (1997–2012) ImageJ, U.S. National Institutes of Health, Bethesda, Maryland, USA, online at imagej.nih.gov/ij/
- Ukabi S, Dubinsky Z, Steinberger Y, Israel A (2012) Surveying *Caulerpa* (Chlorophyta) species along the shores of the eastern Mediterranean. *Mediterranean Marine Science* 13(1): 5–11, http://dx.doi.org/10.12681/mms.18
- UNEP/IUCN/GIS Posidonie (1990) Livre rouge 'Gérard Vuignier' des végétaux, peuplements et paysages marins menaces de Méditerranée, MAP Technical Report Series 43, United Nations Environment Programme, Athens, 250 pp

- Verlaque M, Afonso-Carrillo J, Candelaria Gil-Rodríguez M, Durand C, Boudouresque CF, Le Parco Y (2004) Blitzkrieg in a marine invasion: *Caulerpa racemosa* var. *cylindracea* (Bryopsidales, Chlorophyta) reaches the Canary Islands (north-east Atlantic). *Biological Invasions* 6: 269–281, http://dx.doi.org/10.1023/B:BINV.0000034589.18347.d3
- Verlaque M, Boudouresque CF, Meinesz A, Gravez V (2000) The *Caulerpa racemosa* complex (Caulerpales, Ulvophyceae) in the Mediterranean Sea. *Botanica Marina* 43: 49–68, http://dx.doi.org/10.1515/BOT.2000.005
- Verlaque M, Durand C, Huisman JM, Boudouresque CF, Le Parco Y (2003) On the identity and origin of the Mediterranean invasive *Caulerpa racemosa* (Caulerpales, Chlorophyta). *European Journal of Phycology* 38: 325–339, http://dx.doi.org/10.1080/09670260310001612592
- Verlaque M, Ruitton S, Mineur F, Boudouresque CF (in press). 4.

  Macrophytes. In: Briand F (ed), CIESM Atlas of Exotic
  Species in the Mediterranean. CIESM Publishers, Monaco.

  Available online at <a href="http://www.ciesm.org/atlas/appendix4.html">http://www.ciesm.org/atlas/appendix4.html</a>
  (Accessed 20 July 2014)