

Winter Scientific Meeting

British Association of Plastic Reconstructive and Aesthetic Surgeons

25-27 November 2015
The Vox Conference Centre, Resorts World Birmingham



Did you know?

Tissue and Eye Services can supply you with:

dCELL® Human Dermis
Demineralised Bone Matrix (DBM)
Freeze Dried Bone
Tendons

Why you should come to us first

- You save money
- Ethically sourced from UK donors
- Use with confidence a specialist service
- From the NHS for the NHS
- Largest Tissue Bank in the UK

To place your order or for more information please contact our Customer Care Team:

Telephone: 0845 607 6820

Email: tscustserv@nhsbt.nhs.uk

Website:www.nhsbt.nhs.uk/tissueservices





Winter Scientific Meeting

25-27 November 2015
The Vox Conference Centre, Resorts World Birmingham

PRESIDENT'S WELCOME

Dear Friends,

Welcome to the BAPRAS 2015 Winter Meeting at the Vox in Birmingham.

We have a stunning faculty and we have the great honour of hosting, not just one but two, Hunterian Lectures. Plastic surgery is a specialty of the mind and we are privileged to have the brightest and best young surgeons still entering our profession even in the political turmoil of today. I am delighted that the Gillies Lecture is being delivered by Dr Andrew Bamji, who has curated the Gillies archive for many years, and that the John Potter Lecture is being delivered by the renowned plastic surgeon, Dr Jeff Marsh of St Louis. Dr Marsh has been the 'Thinking American's Cleft Surgeon' for decades, performing the first RCT in cleft surgery. We have sessions for everyone and many special interest groups. Your membership of the SIGs is essential in shaping our specialty so please do attend to network, learn, reflect and catch up with old friends. PLASTA will be with us in force and I look forward to meeting you over the next three days.

Kind regards,

Nigel Mercer President, BAPRAS



COUNCIL

BAPRAS

Officers

President: Mr N S G Mercer
Deputy President: Mr A G B Perks

Honorary Secretary: Wg Cdr A N Pandya

Honorary Treasurer: Mr N K James

Council

Mr O A Ahmed, North East

Mr P G Budny, South Central

Mr D E Boyce, Wales

Mr T S Burge, South West

Miss A L Dancey, West Midlands

Mr S Hamilton, London

Mr R M Haywood, East of England

Miss A Hazari, South East Coast

Mr C Hill, Northern Ireland

Mr I R MacKay, Scotland

Mr S Majumder, Yorkshire & Humberside

Professor P McArthur, Non-regional

Mr A Misra, Non-Regional

Dr M Shah, North West

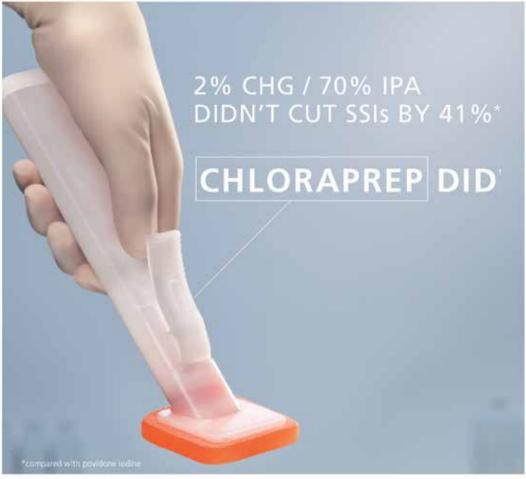
Mr N W Yii, East Midlands

CONTENTS

President's Welcome	2
Council	3
Overview	
Wednesday 25 November	5
Thursday 26 November	6
Friday 27 November	7
Special Interest Group meetings & Closed Committees	8
Programme	
Wednesday 25 November	9
Thursday 26 November	15
Friday 27 November	23
Posters	
Overview of posters	29
Screen 1	32
Screen 2	36
Screen 3	40
Exhibition and Sponsorship	
Sponsors	45
Exhibitor list	47
Floor plans	48
Exhibitor Information	50
Information	
Venue Information	65
Information for Delegates	67
Information for Presenters	69
Future Meetings	69
Social Events	70

OVERVIEW





Prescribing Information

Prescribing Innovations (ChoraPrep with Text (PC31760-0001) 2% chlorhexidise glucinate wW.170% hoppopyl alcibid whice varieties of substitution indicates the PC37765 hoppopyl alcibid whice respective for the protein indicates the PC37765 hoppopyl alcibid whice accounts of the potential protein indicates the PC37765 hoppopyl alcibid whice procedure being undertaken. Applicates squeed to break ampbule and release antiseptic solitors corto sponge. Solution applied by gently pressing sponge against skin and noving back and forth for 30 seconds. The area covered should be allowed to air day Side effects, prescautions 8 contra-indicateins. Were rarely allergic or skin reaction reported with chlorhexidine, hoppopyl alcohol and Survey Vellow. Costna-and; and for posteriti with known hyposensity for these constituents. For external use only on intract kink, Avaid contact with yee, raccas reembases, inside ear and meant fissue. Should not be used in children under 2 months of age. Solution in Barmonable Do not use with significan searces, until day do not allow to pool, and monowe solution materials before one. Over-response use on fingle by do not allow to pool, and monowe solution materials before one. Over-response use on fingle

or sensitive skin or repeated use may lead to local skin reactions. At the first sign of local skin reactions, application should be intoped. Pare application or costs (ax VAT) Chlorafreps, 0.6 mil (SEPP) - 50p.; 15:el = 78p.; 15:el = 78p.; 15:el = 78p.; 15:el = 72.00; 26:el = 75.00; Authorise the first 3rd - 88p.; 10.5 ml 6.3.01; 26:ml - 6.8.3 Legal category; 65t. Marketting Authorisation Holder: Carehasins UK 244 to the Createst, Jays Close, Basingstoke, Hungstos, 6022 dlls Date of preparations May 2018.

Adverse events should be reported. Reporting forms and information can be found at worw.yellow.card.mbra.gov.uk. Adverse events should also be reported to Carefusion Freephone number: 8800 8437 546 or email: CarefusionGS@professionalinformation.co.uk

References

1. Dorouiche R et al. fr Engl / Med 2010; 362: 18-26.

For more information, please visit:

www.chloraprep.co.uk or contact our sales team on telephone number: 0800 917 8776 or email: uk-customer-service@carefusion.com

ChloraPrep[®]

Patient Preoperative Skin Preparation 2% chlorhexidine gluconate (CHG) & 70% isopropyl alcohol (IPA)



© 2014 Carefusion Corporation or one of its subsidiaries. ChloraPrep is a registered trademark of Carefusion Corporation or one of its affiliates. All rights reserved. Date of preparation: August 2014. 0000CF01915 issue 3

WEDNESDAY 25 NOVEMBER

	Main Foyer	Lecture Room 1	Lecture Room 2	VOX 1/2	Boardroom 1
09:00	Registration / History Exhibition/ Exhibitions and Posters			Refreshments and Exhibitions	
09:55		Welcome by the President			
10:00		Guest presentations and Free papers: Aesthetics			
12:00 12:15	History Exhibition Lunch/ Exhibitions and Posters			Lunch and Exhibitions	Facial Palsy Special Interest Group Meeting
13:20		Free papers: Cleft, Head & Neck and Craniofacial	Guest presentation and Free papers: Innovation Group		j
15:30	History Exhibition Refreshments / Exhibitions and Posters		·	Refreshments and Exhibitions	
16:00		Hunterian Lecture: Transplant tolerance for vascularized composite allotransplantation through induction of stable hematopoietic mixed chimerism in a clinically-relevant large animal model.			
16:50		Guest presentation: Healing Foundation update			
17:00		BAPRAS AGM			
19:00	Close				

THURSDAY 26 NOVEMBER

	Main Foyer	Lecture Room 1	Lecture Room 2	VOX 1/2	Boardroom 1
08:00	Registration / History Refreshments / Exhibitions and Posters			Refreshments and Exhibition	
08:30		Free papers and Guest presentations: Microsurgery			
10:30	History Exhibition Refreshments / Exhibitions and Posters			Refreshments and Exhibition	
11:00		John Potter Lecture: Cleft lip/palate and facial deformations: the lessons I have learnt			
11:40		Free papers: President's Prize			
13:10	History Exhibition Lunch /		PLASTA AGM	Lunch and Exhibition	
13:45	Exhibitions	Microsurgery:			
14:10	and Posters	lunchtime forum	Reconstructive Surgery Trials		
14:30		Guest presentation and Free papers: Burns	Network (RSTN) Meeting		
16:10	History Exhibition Refreshments / Exhibitions and Posters			Refreshments and Exhibition	
16:40	Close	Gillies Lecture: One hundred years from Gillies' Damascene moment: surgical and social management of facial injury in the First World War			
17:30	Close	i vvoi tu vvai			

FRIDAY 27 NOVEMBER

	Main Foyer	Lecture Room 1	Lecture Room 2	VOX 1/2	Boardroom 1
08:00	Registration / History Refreshments / Exhibitions and Posters			Refreshments and Exhibition	
08:20		Free papers and Guest presentations: Microsurgery			
10:30	History Exhibition Refreshments / Exhibitions and Posters			Refreshments and Exhibition	
11:00		Free papers: Skin Malignancy	Free papers: Upper Limbs and Vascular		
12:20 12:40		Hunterian Lecture:			
	History	Multidrug resistant burn wound infection: establishing the causative profile, a novel, translatable mechanism for antibiotic targeting, and a novel class of nanoantibiotics			
13:15 13:30	History Exhibition	Proact Chasial	Trauma	Lunch	Lymphoodoma
	Lunch / Exhibitions and Posters	Breast Special Interest Group Meeting	Special Interest Group Meeting	Exhibitions	Lymphoedema Special Interest Group Meeting
14:20		Award Presentations			
14:25		Guest presentations and Free papers: Breast & Education			
16:45	Close				

SPECIAL INTEREST GROUP MEETINGS

Wednesday 25 November

12:15 Facial Palsy Special Interest Group Meeting

(Boardroom 1)

Thursday 26 November

13:10 PLASTA AGM

(Lecture Room 2)

Friday 27 November

13:30 Lymphoedema Special Interest Group Meeting

(Boardroom 1)

13:30 Breast Special Interest Group Meeting

(Lecture Room 1)

13:30 Trauma Special Interest Group Meeting

(Lecture Room 2)

AGM

Wednesday 25 November

The BAPRAS AGM will be held from 17:00 onwards in Lecture Room 1. BAPRAS members in all categories are invited to attend this meeting.

PROGRAMME





COLLECTION

Over 35 years manufacturing experience in anatomical implants, offering individual solutions leading to long-term patient satisfaction:

- 97% patient satisfaction at up to 9 years after surgery.
 - Up to 11 years after surgery, most patients reported improved self-esteem, body perception, feeling of wearing clothes, personal charisma and attraction ability.7

The anatomical design provides a natural, proportionate breast shape 4 - Form Stable gel ensures that shape remains predictable and long lasting with lower complication rates?4

The Natrelle 410 is one of the few FDA

LASTING PROVEN SHAPE SCIENCE



Name of the state of the state



WEDNESDAY 25 NOVEMBER

09:00 Registration
Main Foyer

09:55 Welcome by the President

Lecture Room 1

Lecture Room 1

Aesthetics (Free papers and guest presentations)

Chairs: Mr N S G Mercer and Mr S J Withey

10:00 Guest presentation: Periorbital assessment and management

Mr N Joshi

10:20 Discussion

10:25 Guest presentation: Challenging nose revisions

Professor Dr W Gubisch

10:45 Discussion

10:50 Free paper: Planning augmentation mastopexy: a review of 255 cases and

a proposed algorithm

Dr E Keramidas (Presenter), Dr S Rodopoulou (Senior) (Athens-Hellas,

Greece)

11:00 Free paper: Implementation of BAPRAS body contouring surgery

guidelines following massive weight loss: a national commissioning

survey

Mr J Dunne (Presenter), Ms R Ghedia, Mr M Soldin (Senior) (London)

11:10 Free paper: Parental satisfaction and clinical outcomes of neonatal ear

splinting for congenital ear deformities

Ms M Lazarou (Presenter), Mr M Javed, Mr N Wilson Jones (Senior)

(Swansea)

11:20 Guest presentation: Dynamic emotional reconstruction of smile and blink

in VII palsy

Professor Dr P Guelinckx

11:40 Guest presentation: Cosmetic Surgery Interspecialty Committee

Mr D J Ward

12:00 Lunch / Exhibitions and Posters

12:15 Facial Palsy Special Interest Group Meeting

(Boardroom 1)

Parallel Sessions

Cleft, Head & Neck and Craniofacial (Free papers)

13:20 Lecture Room 1

Innovation Group session

13:20 Lecture Room 2

Lecture Room 1

Cleft, Head & Neck and Craniofacial (Free papers)

Chairs: Mr P McArthur and Mr O A Ahmed

13:20 The use of balloon videofluoroscopy in assessing and determining the treatment of velopharyngeal incompetence

Mr R Murphy (Presenter), Dr T Clarke, Miss L Howells, Mr G Laitung (Senior) (Preston)

13:30 An audit of the peri-operative management and experience of cleft lip and palate patients: a prospective re-audit following a change from oral codeine to oral morphine

Mr A Sawyer (Presenter), Mr M C Swan, Mr T Goodacre, Dr K Medlock (Senior) (Oxford)

13:40 A twenty-year review of 62 consecutive patients with complete unilateral cleft lip and palate operated on between 1983 and 1993

Mr M Swan¹ (Presenter), Mr B Sommerlad² (Senior), Mr B Patel², Mrs A Mayne³, Dr M Cornish³, Mr N Hay², Dr R Chorbachi², Mr C Theopold⁴, Mr J Volcano², Mrs E Lake³ (Oxford¹, London², Chelmsford³, Dublin⁴)

13:50 Cleft width is a positive predictor of nocturnal desaturation in syndromic cleft palate patients

Mr B Robertson (Presenter), Mr J Biddlestone, Mr A Din, Mr M Devlin, Mr D Wynne, Mr C Russell (Senior) (Glasgow)

14:00 Developments in a facial aesthetics outcome tool for scoring cleft surgery: human and computer-based assessments

Miss C Deall¹ (Presenter), Dr N Kornmann¹, Dr T L Su², Mr B Richard¹ (Senior) (Birmingham¹, Manchester²)

14:10 Outcomes (speech, facial growth, surgical burden of care) in a consecutive series of thirty six 15 year olds with UCLP undergoing protocol care with a multidisciplinary team and two surgeons

Miss N Kornmann (Presenter), Mr C Macdonald, Ms I Underwood, Ms V Clarke, Mr L Enocson, Mr B Richard, Ms R Slator (Senior) (Birmingham)

14:20 Maximising venous drainage in the paramedian forehead flap by utilising the superficial venous system

Miss N Pease (Presenter), Mr A Davies, Mr M Wiener, Mr C Healy (Senior) (London)

14:30 The Norfolk and Norwich Head & Neck Risk Assessment Tool: a novel method for predicting early post-operative complications in reconstructive head & neck surgery

Miss E Dimovska (Presenter), Mr J Clibbon (Senior) (Norwich)

14:40 Head & neck sarcoma: the Newcastle experience

Mr W Breakey (Presenter), Mr T Crowley, Mr R Milner, Mr M Ragbir (Senior) (Newcastle upon Tyne)

14:50 The mini-temporalis flap: useful adjunct in facial reanimation surgery

Miss G Oni (Presenter), Mr F Ahmad, Chelmsford, Mrs K Tzafetta (Senior) (Chelmsford)

15:00 Functional outcomes following pharyngolaryngectomy: the incidence of stricture, fistula, and dysphagia between partial and total reconstruction

Ms R Clancy¹ (Presenter), Mr D Saleh², Miss P Jackson¹, Mrs M Evans², Mr D Watt² (Senior) (Leeds¹. Bradford²)

15:10 Outcome of costochondral grafts in mandibular reconstruction

Mr S Chummun (Presenter), Associate Professor N R McLean, Mr W Flapper, Professor P Anderson, Professor D David (Senior) (Adelaide, Australia)

15:20 Primary lengthening temporalis myoplasty in cancer patients: a case series

Miss L Wright (Presenter), Mr J Wokes, Mr K Rahman, Mr O Ahmed, Mr M Ragbir (Senior) (Newcastle upon Tyne)

15:30 Refreshments / Exhibitions and Posters

Lecture Room 2

Innovation Group session

(Sponsored by Mentor Johnson & Johnson Medical Limited)

Chairs: Mr R L Kerstein and Mr B S Dheansa

13:20 Introduction

13:25 Guest presentation: How about human factors appreciation in our daily practice: making life better for us and our patients

Professor P Brennan

13:50 Process Innovation - Free paper: Review of quality and quantity of technology based innovation in plastic surgery journals

Dr R Rippel² (Presenter), Dr S Bickerton², Mr R Kerstein² (Senior), Professor J Wong¹ (Manchester¹, Oxford²)

13:54 Process Innovation - Free paper: Using a smartphone-friendly guideline improves clinic efficiency and patient outcomes in an outpatient trauma review service

Mrs S Tucker (Presenter) (Senior), Mr T Dobbs, Mr B Nazir, Mr C Brown (Oxford)

13:58 Process Innovation - Free paper: OxPlastics.org: an innovative approach to plastic surgery referrals

Mr B Nizar (Presenter), Mr R Kerstein, Mr F Issa, Ms S Tucker (Senior) (Oxford)

14:02 Process Innovation - Free paper: Pilot of an online burns referral system Dr V Ormston¹ (Presenter), Ms C Reade², Mr R Hollingsworth², Mr K Dunn² (Senior) (Wythenshawe¹, Manchester²)

14:06 Process Innovation - Free paper: Using cutting edge technology to improve aesthetic plastic surgery training

Mr B Nizar¹ (Presenter), Ms H Lloyd-Hughes², Mr D Floyd², Mr A Mosahebi² (Senior) (Oxford¹, London²)

14:10 Process Innovation - Free paper: OpInform.com: an electronic consent platform that may improve suboptimal consent practice

Mr E St John (Presenter), Dr A Scott (Senior), Dr S Barrowman, Dr H Peake, Dr E Collins, Dr C Munro, Dr A Dykes (London)

14:15 Guest presentation: Flaps, apps, and booby traps: my innovation journey Mr C Nduka

14:40 Product Innovation - Free paper: Stereotactic navigation flexible robot in craniofacial surgery: CRANIO-BOT

Mr D Mendonca (Bangalore, India)

14:42 Product Innovation - Free paper: Translation of advanced space technology to burns, trauma and aesthetic medicine

Dr T Frame¹ (Presenter), Dr T Harle¹, Professor P Dziewulski², Dr M Hardman³, Ms H Wilkinson³, Ms R Crompton³, Mr T Wantock¹ (Guildford¹, Chelmsford², Manchester³)

14:44 Product Innovation - Free paper: The Yorkshire microsurgery forcep Mr D Saleh¹ (Presenter) (Senior), Dr A Utley² (Chelmsford¹, Leeds²)

14:46 Product Innovation - Free paper: The short skin hook: an aid to haemostasis in skin surgery

Miss L Carys (Presenter), Mr J Morton (Senior) (Liverpool)

14:48 Product Innovation - Free paper: Innovation: detection of perforators using a commercial smartphone thermal imager

Dr J Hardwicke¹ (Presenter), Miss J Skillman² (Senior) (Birmingham¹, Coventry²)

14:55 Guest presentation: Disrupting the NHS

Professor T Young

15:20 Discussion: Q&A of guest presentations

15:30 Refreshments / Exhibitions and Posters

Lecture Room 1

Guest lecture: Hunterian Lecture

Chair: Mr D J Ward

16:00 Guest lecture: Hunterian Lecture: Transplant tolerance for vascularised composite allotransplantation through induction of stable hematopoietic mixed chimerism in a clinically-relevant large animal model

Mr D Leonard (Boston, USA)

16:50 Guest presentation: Healing Foundation update

Mr B Elev

17:00 BAPRAS AGM

19:00 Close

THURSDAY 26 NOVEMBER

08:00 Registration

Main Foyer

Lecture room 1

Microsurgery (Free papers and guest presentations)

Chairs: Mr V Ramakrishnan and Mr A Figus

08:30 Free paper: Throwing good after bad: salvage of sub-optimal free flap result with a further free flap in facial re-animation. Case series focussing on management of the sub-optimal smile

Dr J Biddlestone (Presenter), Mr S Morley (Senior) (Glasgow)

08:36 Free paper: Microsurgery training in the UK: do we need simulation training?

Mr A Shiatis (Presenter), Miss H Lloyd-Hughes, Miss N Haram, Miss P N Mohanna (Senior), Miss D Masud (London)

08:42 Free paper: Optimising outcomes in pedicled free-styled perforator flaps: learning from an experience of over 100 cases

Mr J Hardwicke (Presenter), Mr R Kannan (Senior) (Birmingham)

08:48 Free paper: Calf perforator flaps: an ideal choice for oral cavity reconstruction

Mr W Townley (Presenter) (Senior), Dr N Pease, Dr F Chinaki, Mr L Cascarini (London)

08:54 Free paper: Microsurgical reconstructions for head & neck cancers in elderly aged>80: an analysis of surgical outcomes and quality of life

Miss E Dimovska (Presenter), Mr J Clibbon, Mr M Moncrieff, Mr M Heaton, Mr A Figus (Senior) (Norwich)

09:00 Free paper: Three routine free flaps per day in a single operating theatre: principles for improving surgical efficiency

Mr N Patel¹ (Presenter), Mr D Marsh², Mr H Sharma¹, Mr W Rozen¹, Mr V Ramakrishnan¹ (Senior) (Chelmsford¹, London²)

09:06	Free paper: Microarterial anastomosis: physics says we're doing it right, mostly
	Mr R Wain ¹ (Presenter), Dr J Whitty ² , Professor W Ahmed ² (Senior) (Manchester ¹ , Preston ²)
09:12	Discussion
09:30	Guest presentation: Evolution of microsurgery in Europe Professor Z Arnez
09:50	Guest presentation: State of the art microsurgery in breast reconstruction Mr V Ramakrishnan
09:58	Guest presentation: State of the art microsurgery in hand surgery Mr H Giele
10:06	Guest presentation: State of the art microsurgery in head & neck surgery Mr M Ragbir
10:14	Guest presentation: State of the art microsurgery in lower limb trauma $\mbox{\rm Mr}\ \mbox{\rm U}\ \mbox{\rm Khan}$
10:22	Guest presentation: Conclusion Mr A Figus
10:30	Registration / Exhibition and Posters
Lecture Ro	pom 1

Guest lecture: John Potter Lecture

Chair: Mr J O'Donoghue

11:00 Cleft lip/palate and facial deformations: the lessons I have learnt
Dr J Marsh

President's Prize Session (Free papers)

Chair: Mr N S G Mercer

11:40 Mons pubis ptosis: classification and strategy for treatment

Professor H Elkhatib (Doha, Qatar)

11:50 TWIST1 silencing enhances in-vitro and in-vivo osteogenic differentiation of human adipose derived stem cells by triggering activation of BMP-ERK/FGF signalling and TAZ upregulation

Mr K Senarath-Yapa¹ (Presenter), Dr N Quarto⁴, Dr A Renda³, Dr M Longaker² (Senior) (London¹, Stanford², Naples, Italy³, California, USA⁴)

12:00 Small molecule inhibition of TGFß signalling unlocks the endogenous regenerative potential of the mammalian calvarium by potentiating BMP signalling and reducing apoptosis

Mr K Senarath-Yapa¹ (Presenter), Dr S Li³, Mr G Walmsley², Dr E Zielins², Mr J Britto¹, Dr A Grigoriadis¹, Dr D Wan², Dr K Liu¹, Dr M Longaker², Dr N Quarto², (Senior) (London¹, Stanford², Michigan, USA³)

12:10 Development of POSS-PCU nanocomposite polymer for auricular reconstruction

Miss M Griffin (Presenter), Dr D Kalaskar, Professor A Seifalian, Professor P Butler (Senior) (London)

12:20 Management of rare craniofacial anomalies in charity missions

Dr T Abulezz¹ (Presenter), Dr H Fadaak², Dr J Jadulkarim³ (Sohag, Egypt¹, Al-Khobar, Saudi Arabia², Jeddah, Saudi Arabia³)

12:30 Enzyme activated drug eluting hydrogels delay rejection in a novel orthotopic model of swine forelimb vascularised composite allotransplantatation

Surg Lt Cdr C Fries¹ (Presenter), Capt L Wang⁴, Dr S Lawson⁴, Mr J Spencer⁴, Professor R Rickard², Dr V Gorantla³, Lt Col M Davis⁴ (Senior) (Bristol¹, Birmingham², Pittsburgh, Pennsylvania³, San Antonio, USA⁴)

12:40 Intracrine and paracrine regulation of biologically active vitamin D by human dermal fibroblasts: implications for cutaneous wound healing

Mr J Q Tay (Presenter), Dr O Kamala, Dr A M Graham, Dr M J Thornton (Senior), Mr A L Mahajan (Bradford)

12:50 'Liquid biopsy' in melanoma: circulating tumour DNA as a biomarker of

Ms S Murphy (Presenter), Dr N Rosenfeld (Senior), Dr P Corrie, Mr A Durrani (Cambridge)

13:00 A simple and efficient technique for fat harvesting in lipomodelling using a paediatric suction bottle

Dr F Aloraifi (Presenter), Ms M Kitcat, Ms S L Benyon, Mr M S Irwin (Senior) (Cambridge)

13:10 Lunch / Exhibition and Posters

13:10 PLASTA AGM

Lecture Room 2

13:45 Microsurgery: lunchtime forum

Lecture Room 1

Chairs: Mr V Ramakrishnan and Mr A Figus

Parallel Sessions

Reconstructive Surgery Trials Network (RSTN)

14:10 Lecture Room 2

Burns

14:30 Lecture Room 1

Lecture Room 1

Burns (Free papers and guest presentations)

Chairs: Dr M Shah and Mr D M Lewis

14:30 Guest presentation: The history of the Red Cross Hospital, its role in plastic related trauma care in SA

Professor H Rode

14:50 Free paper: 50 years of innovation in plastic surgery

Dr R Kwasnicki (Presenter), Mr A Hughes-Hallett, Mr H Marcus, Professor G Z Yang, Professor A Darzi, Mr S Hettiaratchy (Senior) (London)

15:00 Free paper: Metabolomics: a novel approach to study longitudinal metabolic responses to thermal injury

Mr C Wearn (Presenter), Dr W Allwood, Mr R Di Guida, Dr P Hampson, Dr J Hazeldine, Mrs A Bamford, Professor J Lord, Dr W Dunn, Mr N Moiemen (Senior) (Birmingham)

15:10 Free paper: Major and minor criteria for early diagnosis and treatment of Toxic Shock Syndrome in the context of a burn: a review of a cluster of cases in a regional burns unit

Miss A Allan (Presenter), Mr A Woollard, Mr J Leon-Villapalos (Senior) (London)

15:20 Free paper: Multicenter randomised controlled trial to assess an e-learning on acute burns management

Dr L Tayler-Grint³ (Presenter), Dr F Egro², Mr S K Vangala¹ (Senior) (London¹, Pittsburgh, Pennsylvania², Plymouth³)

15:30 Free paper: A validated human model for cooling of partial thickness burns

Mr H Wright (Presenter), Professor D Furniss, Professor A Harris (Senior) [Oxford]

15:40 Free paper: On hot water: implications of a major burns disaster in Ghana

Dr G Stanley¹ (Presenter), Dr O Shelley² (Senior), Dr O Ampomah³ (Salisbury¹, Dublin, Ireland², Accra, Ghana³)

15:50 Free paper: Children requiring resuscitation fluids: is the urinary catheter really needed?

Mrs E Snashall (Presenter), Miss Y Wilson (Senior), Miss F D'asta, Miss S Payne (Birmingham)

16:00 Free paper: Scar revision surgery: the patient's perspective

Mr B Miranda (Presenter), Dr A Allan, Mr D Butler, Mr P Cussons (Senior)

16:10 Refreshments / Exhibitions and Posters

Lecture room 2

Reconstructive Surgery Trials Network (RSTN)

Chairman: Professor A Jain

This session has live audience feedback.

The Vox Conference Centre has free wifi

Type pollev.com/rstn into your browser and post an anonymous question or comment Alternatively Text 525147 and your message to 020 3322 5822

14:10 Introduction to the Reconstructive Surgery Trials Network (RSTN)

Prof A Jain (Oxford)

14:20 Guest presentation: Collaborative research in plastic surgery: the North

American experience

Prof S O P Hofer (Toronto, Canada)

14:50 Nail bed INJury Analysis (NINJA)

Miss A Greig (London)

15:00 MALIT - The mallet injury trial

Dr Z Tolkien (Bristol)

15:07 optiFLAPP: undergraduate project

Dr R Kwasnicki (London)

	15:15	National audit of o	pen flexor tendon in	juries and open fracture
--	-------	---------------------	----------------------	--------------------------

Miss E Reay (Middlesbrough)

15:23 Implant-based Breast Reconstruction Audit (iBRA)

Mr O Branford (London)

15:30 preHEAT

Mr S Mehta (London)

15:37 National dermatofibrosarcoma protuberans audit

Dr R Matin (Oxford)

15:45 Research registry

Mr R Agha (London)

15:50 Free Paper: A randomised controlled trial of surgical management of

mammalian bites

Mr J Dunne (London)

16:00 Free Paper: Sat-BRA: satisfaction with timing of autologous breast

reconstruction in relation to postmastectomy radiotherapy after breast

cancer: a multicentre randomised controlled trial

Mr A Figus (Norwich)

16:10 Close

Thank you to the organisers of the RSTN session; Mr B Way, Miss K Young

Lecture Room 1

Gillies Lecture

Chair: Mr N S G Mercer

16:40 Gillies Lecture: One hundred years from Gillies' Damascene moment: surgical and social management of facial injury in the First World War

Dr A Bamji

17:30 Close

FRIDAY 27 NOVEMBER

08:00 Registration

Main Foyer

Lecture Room 1

Trauma (Free papers and guest presentations)

Chairs: Mr U Khan and Mr D E Boyce

08:20 Guest presentation: Plastics major trauma survey: results

Mr S Hettiaratchy

09:00 Guest presentation: Pathways to prosthetic joint infection

Mr U Khan

09:20 Free paper: Assessment of the current management of open fractures of the lower limb within the UK trauma network: analysis of a multi-centre

audit of compliance with BOAST 4 national guidelines

Mr B Rymer¹ (Presenter), Miss E Dimovska², Miss C Bishop³, Mr D T S Chou², Mr J Bedford³, Mr R Choa¹, Mr B Davis², Mr S Wilson³, Mr S Huq¹ (Senior) (Stoke-on-Trent¹, Norwich², Manchester³)

09:30 Free paper: The epidemiology and mortality of pre-tibial lacerations

Mr K Cahill (Presenter), Mr O Gilleard, Mr A Weir, Miss T Cubison (Senior) (East Grinstead)

09:40 Free paper: The medial plantar flap produces good long-term outcomes in foot and ankle reconstruction

Dr A Trevatt¹ (Presenter), Mr G Filobbos², Mr A Haq³, Mr U Khan² (Senior) (Barnet¹, Bristol², Lahore, Pakistan³)

09:50 Free paper: Modified Glasgow prognostic score in patients undergoing surgery for soft tissue and bone sarcoma

Dr R Morhij (Presenter), Mr A Mahendra, Mr M Jane, Professor D McMillan (Senior) (Glasgow)

10:00 Free paper: The future of plastic surgery: say yes to tra	rauma
---	-------

Mr A Shiatis (Presenter), Miss H Lloyd-Hughes, Mr A Pabari, Mr S Hettiaratchy (Senior) (London)

10:10 Free paper: Development of upper limb and hand surgery training in

challenging and austere environments

Ms S Robbins (Presenter), Mr S Skaik (Senior), Ms S C Ang (Gaza City)

10:20 Guest presentation: BFIRST update

Mr W Lam

10:30 Refreshments / Exhibitions and Posters

Parallel Sessions

Skin Malignancy

11:00 Lecture Room 1

Upper limbs and Vascular

11:00 Lecture Room 2

Lecture Room 1

Skin Malignancy (Free papers)

Chairs: Mr P G Budny and Mr R N Matthews

11:00 Electrochemotherapy using intratumoral bleomycin for the treatment of basal cell carcinoma: single surgeon results 2011 – 2015

Dr K Atkinson (Presenter), Mr T Muir (Senior) (Middlesbrough)

11:10 Merkel cell carcinoma: a case series and long-term outcomes

Mr A Dearden (Presenter), Mr R Chalmers, Miss L Wallace, Dr A Husain, Mr M Alrawi, Mr O Ahmed (Senior) (Newcastle upon Tyne)

11:20 Electrochemotherapy for locoregional control and palliation of metastatic melanoma

Mr J Ward (Presenter), Ms M Grammatiki, Dr M Petsios, Mr A Orlando (Senior) (Bristol)

11:30 Electrochemotherapy: a new treatment option for cutaneous metastases in the South West. Results of a combined retrospective and prospective study of clinical efficiency and patient reported outcomes

Dr R Kisiel (Presenter), Dr C Lunt, Miss N Al-Hadithy, Dr A Dehnel, Mr A George, Mr C Stone (Senior) (Exeter)

11:40 Management of Merkel cell carcinoma: what should we be doing?

Dr R Mole (Presenter), Mr D MacKenzie (Senior) (Plymouth)

11:50 Squamous cell carcinoma of the nailbed: a large single-centre series of this rare phenomenon

Ms T Laing (Presenter), Ms A Breahna, Mr N El Muttardi, Mr D Kemal, Mr M Sood (Senior) (Broomfield)

12:00 Incidence of residual tumour in incompletely excised non-melanocytic malignant skin lesions: an audit cycle completed

Dr J Wilson (Presenter), Miss S Jmor, Mr A Lahiri (Senior) (Birmingham)

12:10 The "linguine technique": a case series

Mr J Ward (Presenter), Dr M Petsios, Ms G Mitsala, Mr A Orlando (Senior) (Bristol)

12:20 Soft tissue groin sarcoma: reflecting on a regional experience

Mr P Kalu (Presenter), Mr A Rohman, Miss J Callear, Mr C Gerrand, Mr R Milner, Mr M Ragbir (Senior) (Newcastle)

12:30 Close of this session

Lecture room 2

Upper Limbs and Vascular (Free papers)

Chairs: Mr C Hill and Mr A Misra

11:00 ECGR: external circumferential glove reduction of phalangeal hand fractures, a prospective series

Mr B Miranda (Presenter), Ms J Ruston, Ms M Anadkat, Ms B Jemec (Senior) (London)

11:10	Litigation following carpal tunnel release: how heavy is the burden?
	Miss C Thomson (Presenter), Mr N Williams (Senior) (Newcastle upon Tyne

11:20 An analysis of the most common hand injury mistakes and their cost in the acute setting

Dr A Trevatt¹ (Presenter), Dr O Smith², Mr A Banerjee¹ (Senior) (Barnet¹, London²)

11:30 Surgical management of upper and lower limb vascular malformations

Ms D Mohamed (Presenter), Miss K Wallis, Dr I McCafferty, Mr G Titley (Senior) (Birmingham)

11:40 Outcome of closed metacarpal fractures managed non-surgically

Mr M M Hosain¹ (Presenter), Dr Z N Khan², Mr M U Anwar² (Senior) (Glasgow¹, Wakefield²)

11:50 Therapeutic antibiotics for hand injuries: a systematic review and metaanalysis

Mr G Murphy¹ (Presenter), Mr M Gardiner¹, Mr G Glass², Ms I Kreis¹, Professor A Jain² (Senior), Mr S Hettiaratchy¹ (London¹, Oxford²)

12:00 Nailbed repairs: two centre retrospective review of patient reported outcome measures

Mr T Bragg¹ (Presenter) (Senior), Ms R Clancy², Ms H Katsarelis² (Salisbury¹, Aylesbury²)

12:10 The impact and ergonomics of cervical spine injury in plastic surgeons

Mr C Macdonald (Presenter), Miss S Kaur, Professor C Baber, Miss Y Godwin (Senior) (Birmingham)

12:20 Close of this session

Go to Lecture Room 1 for the Hunterian Lecture

Lecture Room 1

Guest lecture: Hunterian Lecture

Chair: Mr D J Ward

12:40 Guest lecture: Hunterian Lecture: Multidrug resistant burn wound infection: establishing the causative profile and novel translatable theranostic strategies

Mr E Azzopardi (Swansea)

13:15 Lunch / Exhibition and Posters

13:30 Lymphoedema Special Interest Group Meeting

Boardroom 1

13:30 Breast Special Interest Group Meeting

Lecture Room 1

13:30 Trauma and Orthoplastic Special Interest Group Meeting

Lecture Room 2

Lecture Room 1

14:20 Award Presentations

Breast and Education (Free papers and guest presentations)

Chairs: Mr J O'Donoghue and Mr R M Haywood

14:25 Guest presentation: Workforce Planning Report 2014: the future of UK plastic surgery

Mr D Lam

14:35 Guest presentation: TIG Fellowship

Mr A Jones

14:45 Free paper: Influencing a career in plastic surgery: evidence-based training and workforce planning predictions

Dr A Trevatt¹ (Presenter), Mr C Davis², Mr R McGoldrick³, Ms P N Mohanna³ (Senior) (Barnet¹, California, USA², London³)

14:55	Free paper: Plastic surgery trainees awareness of the British Orthopaedic
	Association Standards for Trauma: guidance on peripheral nerve injury

Mr A E Hamilton (Presenter), Mr R Murphy, Mr A Mishra (Senior) [Manchester]

15:05 Guest presentation: BIA-ALCL Italian and European awareness

Professor F Santanelli di Pompeo

15:25 Guest presentation: Evolution of breast augmentation today: from fake to natural

Mr P Mallucci

15:45 Guest presentation: Breast registry and ICOBRA update

Dr H Rakhorst

15:55 Free paper: Trends in types of oncoplastic reconstruction procedures performed in England: a comparison of immediate and delayed breast reconstruction

Miss J Mennie¹ (Presenter), Ms P N Mohanna¹, Mr J O'Donoghue², Mr R Rainsbury³, Dr D Cromwell¹ (Senior) (London¹, Newcastle², Winchester³)

16:05 Free paper: The modified infra-mammary LICAP (imLICAP) flap for lower pole breast reconstruction: technique and outcome of consecutive series

Dr J Biddlestone (Presenter), Mr K Chin, Ms D Vasdeki, Ms C Chalmers, Mrs E Weiler-Mithoff (Senior) (Glasgow)

16:15 Free paper: Risk reducing mastectomy: a rational MDT approach

Mr N Patel (Presenter), Mr D R Leff, Dr L Side, Mrs J Knight, Mr V Ramakrishnan (Senior) (Chelmsford¹, London²)

16:25 Free paper: Evaluation of the effects of electronic cigarette smoking on cutaneous blood flow

Miss F Page¹ (Presenter), Mr N Hamnett¹, Mr C Wearn¹, Mr J Hardwick², Mr N Moiemen¹ (Senior) (Birmingham¹, Coventry²)

16:35 Free paper: The adjustable breast reduction marker

Mr A Mahajan (Bradford)

16:45 Close of the meeting

POSTERS



YOUR BREAST RECONSTRUCTION & AESTHETIC PARTNER

Acellular BioScaffold

Meso BioMatrix®

A full range of Breast implants

Fat Washer 800

3D Consultation





Recreating harmonious bodies for a new vision of rebirth.

OVERVIEW OF POSTERS

Posters will be available to view throughout the conference in the main foyer by the exhibition stands.

Name	Poster Number	Screen Number
Mr R Agha	P21	1
Dr F Aloraifi	P15	1
Mr K Amin	P17	1
Dr R Amine	P31	2
Dr R Amine	P32	2
Miss S Bagirathan	P41	2
Dr W Beswick	P62	3
Mr N Brierley	P33	2
Miss L Carys	P59	3
Miss P Chadha	P18	1
Miss P Chadha	P22	1
Dr P Z H Chan	P19	1
Dr P Z H Chan	P49	2
Dr P Z H Chan	P54	3
Dr M Chowdhry	P27	2
Ms R Clancy	P37	2
Ms R Clancy	P38	2
Ms R Clancy	P43	2
Ms R Clancy	P50	2
Dr E Cochrane	P63	3
Dr G Coleman	P51	2
Dr C Daly	P78	3
Mr J Dunne	P55	3
Mr J Dunne	P56	3
Mr S Dustagheer	P67	3
Mr A El Muntasar	P57	3
Dr R Ghedia	P68	3

Name	Poster Number	Screen Number
Dr C Harris	P53	3
Mr A Haymes	P48	2
Mr J Henton	P4	1
Dr R Holmes	P5	1
Mr A Ibrahim	P1	1
Mr A Ibrahim	P2	1
Miss P Jackson	P39	2
Mr M Javed	P9	1
Mr M Javed	P69	3
Dr Y J Jeong	P70	3
Mr W S Khor	P64	3
Dr A Kilshaw	P23	1
Dr S M Kim	P44	2
Miss M Lo	P42	2
Mr C Loh	P71	3
Mr N Lymperopoulos	P10	1
Miss D G Marguerat	P58	3
Mr N Marsden	P11	1
Miss C McArdle	P72	3
Mr S Mehta	P6	1
Mr B Miranda	P73	3
Mr R Murphy	P24	1
Mr S Nicholson	P25	1
Mr 0 Osmani	P20	1
Mr D Othman	P12	1
Mr D Othman	P45	2
Mr N Pantelides	P74	3
Mr A A Pai	P34	2
Mr N Patel	P28	2
Mr N Patel	P29	2
Mr N Patel	P65	3

Name	Poster Number	Screen Number
Dr D Pettitt	P52	2
Miss A Plonczak	P46	2
Dr K Rao	P13	1
Miss J Rees-Lee	P66	3
Mr B Rymer	P40	2
Mr S S Sandhu	P60	3
Ms S Shaharan	P26	1
Mr J Smith	P35	2
Dr 0 Smith	P3	1
Dr 0 Smith	P61	3
Mr A Taalab	P7	1
Miss L Touil	P16	1
Dr D Vasdeki	P47	2
Dr K Walsh	P14	1
Mrs H Wohlgemut	P75	3
Mr B Wooler	P8	1
Miss L Wright	P30	2
Miss L Wright	P36	2
Miss L Wright	P76	3
Miss L Y Yong	P77	3

SCREEN 1

P1	The Adult Exceptional Aesthetic Referral Protocol: an audit of 310
	referrals for breast reduction in the East of Scotland
	Mr A Ibrahim, (Presenter), Mr M Sinha, Miss F Hogg (Senior) (Dundee)

P2 The Adult Exceptional Aesthetic Referral Protocol: an audit of 257 referrals for abdominoplasty in the East of Scotland Mr A Ibrahim (Presenter), Mr M Sinha, Miss F Hogg (Senior) (Dundee)

P3 The use of post-operative prophylactic antibiotics in fat grafting: is there any benefit?

Dr O Smith, (Presenter), Mr A Esmaeli, Mr A Mosahebi (Senior) (London)

P4 Analysing breast implant outcomes using a departmental implant registry database

Mr J Henton (Presenter), Mr O Ashour, Mr P Sugden (Senior) (Durham)

P5 A two nipple technique: nipple areola reconstruction for the hypoplastic nipple areola complex (point of technique)

Dr R Holmes (Presenter), Miss J Goodenough, Mr O Koshy (Prescot)

P6 3D printing provides unrivalled bespoke teaching tools for autologous free flap breast reconstruction

Mr S Mehta (Presenter), Dr N Byrne, Dr N Karunanithy, Mr J Farhadi (Senior) (London)

P7 Using protocol driven post-operative recovery in free flap breast reconstruction to reduce inpatient length and cost of stay

Mr A Taalab¹ (Presenter) (Senior), Mr S Wilson² (Senior) (Egypt1, Bristol²)

P8 Lipomodelling is a suitable substitute for implant volume in pedicle flap breast reconstruction

Mr B Wooler (Presenter), Miss P McManus (Senior) (Hull)

P9 Ten year epidemiology and cost analysis of paediatric burns undergoing fluid resuscitation and treatment at the Welsh Centre for Burns and Plastic Surgery

Mr M Javed (Presenter), Dr M Vilivan, Dr M Eales, Miss S Hemington Gorse (Senior) (Swansea)

P10 Eyelid burns: a lateral tarsorrhaphy with forehead hitch to pre-empt and treat burns ectropion with literature review of eyelid burn management

Mr N Lymperopoulos¹ (Presenter), Mr D Jordan², Mr R Jeevan², Professor K Shokrollahi² (Senior) (Wakefield¹, Liverpool²)

P11 In vitro investigation into how haemodilution with crystalloid and colloid fluids effect clot microstructure: implications on burn resuscitation

Mr N Marsden¹ (Presenter), Dr M Lawrence¹, Dr G Davies¹, Mr J Kaczynski¹, Dr K Morris², Dr K Hawkins¹, Dr A Sabra¹, Professor I Whitaker¹, Professor P Williams¹, Professor P A Evans¹ (Senior) (Swansea¹, Cardiff²)

P12 Paediatric burns patients with epilepsy or learning disabilities do not have increased risk of hospitalisation or increased length of hospital stay compared to the adult burns patients

Mr D Othman (Presenter), Dr A Thacoor, Mr A Phipps, Mr U Anwar (Senior) (Wakefield)

P13 Colloid based resuscitation in major burns using modified Muir-Barclay formula: forgotten but effective

Dr K Rao (Presenter), Mr B Khoda, Miss A Murray, Mr C O'Boyle (Senior) (Nottingham)

P14 A rare case of accidental fire and burns caused by e-cigarettes' batteries

Dr K Walsh¹ (Presenter), Mr Z Sheilkh², Mr K Johal³, Mr Nadeem Khwaja³
(Senior) (Preston¹, Livingstone², Manchester³)

P15 Free mid-abdominal TRAM flap reconstruction for a recalcitrant thoracic empyema defect and bronchopleural fistula: a case report

Dr F Aloraifi (Presenter), Ms M Kitcat, Mr A Coonar, Professor C M Malata (Senior) (Cambridge)

P16 - P23 Screen 1

P16	Perforator-based straight-line closure of myelomeningoceles		
	Miss I Touil (Presenter) Dr K M Maul Mr A V Eattab (Senior) (Liverpool)		

P17 Alveolar bone graft in cleft lip & palate: donor site review of 100 consecutive cases

Mr K Amin (Presenter), Mr W S Khor, Miss A Rosich-Medina, Miss V Beale (Senior) (Manchester)

P18 Septic arthritis of the temporomandibular joint as a complication of acute otitis media in a child: a rare case and the importance of real-time PCR for diagnosis

Miss P Chadha (Presenter), Mr F Bast, Mrs S Collier, Mr J Collier (Senior) (London)

P19 Management of proboscis lateralis: the Australian Craniofacial Unit experience

Dr P ZH Chan (Presenter), Dr C Shaheel, Mr M Mark (Senior), Professor D David (Australia)

P20 An original technique for the correction of congenital inverted conchal bowl deformity in an adult: case report

Mr O Osmani¹ (Presenter), Mr R Matthews² (Senior) (Coventry¹, Leamington Spa²)

P21 BAPRAS European Scholarship: an aesthetic and reconstructive microsurgery fellowship in Belgium

Mr R Agha (Presenter) (Senior) (London)

P22 Mental rehearsal and cognitive visualisation in microsurgery training

Miss P Chadha (Presenter), Miss N Hachach-Haram, Mrs S Shurey, Ms P Mohanna (Senior) (London)

P23 Anatomy in medical school

Dr A Kilshaw (Presenter) (Senior) (Hull)

P24 - P26 Screen 1

P24	A hand trauma application for Apple (iOS) and Android
	Mr R Murphy (Presenter), Mr D Markeson, Mr M Dalal (Senior) (Preston)

- P25 The Ignaz handbook app: its application in plastic surgery units

 Mr S Nicholson (Presenter), Mr D Thornton (Senior), Dr A Cheang,

 Mr C Chang (Leeds)
- P26 Plastic surgery undergraduate clinical rotation: how it can affect the medical students' perception and career choice

 Ms S Shaharan [Presenter], Mr C Joyce, Dr K Lawlor, Mr K Joyce,

Professor J Kelly (Senior) (Galway)

P27 - P34 Screen 2

SCREEN 2

P27 Case reports of the free second dorsal metacarpal artery flap: when you cannot go local, you can go free

Dr M Chowdhry (Presenter), Mr I Delikonstantinou, Mr F Iwaugwu, (Senior) (Chelmsford)

P28 Increasing options in autologous microsurgical breast reconstruction: four free flaps for 'stacked' bilateral breast reconstruction

Mr N Patel (Presenter), Mr W Rozen, Mr V Ramakrishnan (Senior) (Chelmsford)

P29 Novel use of the superficial inferior epigastric vein lifeboat in DIEP flap harvest

Mr N Patel (Presenter), Mr W Rozen, Mr V Ramakrishnan (Senior) (Chelmsford)

P30 Free flaps in the elderly: the Newcastle experience

Miss L Wright (Presenter), Mr D Sainsbury, Mr K Rahman, Mr O Ahmed, Mr M Ragbir (Senior) (Newcastle-upon-Tyne)

P31 Tissue expansion in paediatric plastic surgery

Dr R Amine (Presenter), Dr S Taquafi, Professor M Diouri, Professor N Bahechar, Professor A Chlihi (Senior) (Morocco)

P32 Lipofilling in aesthetic and reconstructive surgery: experience of national centre of burns and plastic surgery: Morocco

Dr R Amine (Presenter), Dr S Taquafi, Professor M Diouri, Professor Naima Bahechar. Professor A Chlihi (Senior) (Morocco)

P33 Reconstruction of the calvarium and scalp with a chimeric free flap: a case report

Mr N Brierley (Presenter), Mr B Mathew, Mr P Matteucci (Senior) (Cottingham)

P34 Ameloblastoma: a plastic surgical perspective

Mr A A Pai¹ (Presenter), Mr U Sarwar¹, Mr M Kulkarni¹, Professor B K Majumdar² (Senior), Dr A U Pai² (Slough¹, India²) P35 - P43 Screen 2

P35	Single stage total nasal reconstruction in an African community hospital Mr J Smith¹ (Presenter), Mr H Rakhorst², Mr L Fourie¹ (Senior) (Wakefield¹, Netherlands²)
P36	Head and neck free flaps: the Newcastle experience Miss L Wright (Presenter), Mr J Wokes, Mr D Sainsbury, Mr K Rahman, Mr O Ahmed, Mr M Ragbir (Senior) (Newcastle upon Tyne)
P37	Extensor Digitorum Brevis (EDB) muscle flap, the forgotten flap: a reconstructive option in the elderly Ms R Clancy (Presenter), Ms R Rollett, Miss A Gargan, Mr J Wiper (Senior) (Leeds)
P38	Paraneoplastic syndrome as a rare presentation of soft tissue sarcomas of the extremities Ms R Clancy (Presenter), Ms R Rollett, Miss A Gargan, Mr I Smith (Senior) (Leeds)
P39	An unusual case of hamstring pyomyositis: nocardia and the risk of disseminated infection Miss P Jackson (Presenter), Dr N Foster, Mr J Wiper (Senior) (Leeds)
P40	Evaluation of the use of anti-microbials in the management of open fractures of the lower limb: a two-centre audit of compliance with BOAST 4 national standards Mr B Rymer² (Presenter), Miss E Dimovska¹, Mr DTS Chou¹, Mr R Choa², Mr B Davis¹, Mr S Huq² (Senior) (Norwick¹, Stoke-on-Trent²)
P41	The Montgomery ruling: the end of consent on the day of elective surgery? Miss S Bagirathan (Presenter), Dr B Choudhry, Mr J Pollock, Mr J Neil-Dwyer (Senior) (Nottingham)
P42	Keeping up with the 21st century: photo apps in plastic surgery Miss M Lo (Presenter), Mr I Mackie (Senior) (Bristol)
P43	Free radial forearm flap: can the donor site be attractive? Ms R Clancy (Presenter), Mr J Wiper (Senior) (Leeds)

P44 The effects of diabetes on the wound healing promoting potential of adipose tissue derived stem cells in wound healing model using diabetic mice

Dr S M Kim (Presenter), Dr Y H Kim, Dr Y J Jun, Dr G Yoo (Senior), Dr J W Rhie (Korea)

P45 Clinical indicators of mortality in necrotising fasciitis: analysis of 31 cases at a single institution

Mr D Othman (Presenter), Ms J Caddick, Ms H Le Cocq, Mr U Anwar, Mr S Majumder (Senior) (Wakefield)

P46 A case report of anatomic mirroring of symmetrical lesions in identical twins with Juvenile Hyaline Fibromatosis

Miss A Plonczak¹ (Presenter), Mr J Ong¹, Miss N Haram¹, Mr B Fu¹, Mr PT Anh², Mr R Young¹, Mr S Eccles¹, Mr N Kirkpatrick¹ (Senior) (London¹, Vietnam²)

P47 Management of pretibial lacerations/haematomas and patients' performance during healing time

Dr D Vasdeki (Presenter), Miss S Naji, Mr I Khan (Senior) (Prescot)

P48 The quality of health information on the internet regarding rhinoplasty: what are patients being exposed to?

Mr A Haymes (Presenter) (Senior) (Redhill)

P49 International Collaboration of Breast Registry Activities (ICOBRA): why the world needs it

Dr P Z H Chan (Presenter), Dr P Coghlan, Mr R Cooter (Senior) (Australia)

P50 Extended scope practitioner telephone follow-up of elective hand surgery cases: patient safety and satisfaction

Ms R Clancy (Presenter), Miss R Rollett, Mrs F Jones, Mr D Thornton (Senior) (Leeds)

P51 The clinical and financial benefits of implementing a daily consultant led ward round on the plastic surgery unit

Dr G Coleman (Presenter), Mrs S Tucker (Senior) (Oxford)

P52 Screen 2

P52 Plastic Surgery Trauma Proforma: a compliance, efficiency and documentation tool

Dr D Pettitt¹, (Presenter), Mr F Al-Hassani², Mr F Urso-Baiarda¹ (Senior) (Slough¹, East Grinstead²)

P53 - P60 Screen 3

SCREEN 3

P53	Primary cutaneous myxoid spindle cell squamous cell carcinoma: case
	report of a rare skin cancer

Dr C Harris¹ (Presenter), Dr R Green², Mr I Khan³ (Senior) (Wigan¹, Salford², Whiston³)

P54 Vismodegib for management of basal-cell carcinomas: what we know today

Dr P ZH Chan (Presenter), Mr R Rahdon (Senior), Mr P Callan (Australia)

P55 Sentinel lymph node biopsy and survival in merkel cell carcinoma: a ten year review

Mr J Dunne (Presenter) , Ms J Steele, Dr A Roney, Dr S Crane, Ms J Odili (Senior) (London)

P56 A national audit of compliance with specialist skin cancer quality improvement guidelines

Mr J Dunne (Presenter), Dr E Kissin, Professor B Powell (Senior) (London)

P57 Lymphoscintigraphic mapping of truncal malignant melanoma

Mr A El Muntasar (Presenter) (Senior) (Manchester)

P58 Electrochemotherapy for the treatment of non-melanotic and melanotic skin cancer within the head & neck: a case series

Miss D Grech Marguerat (Presenter), Mr J Ward, Miss G Mitsala, Mr A Orlando (Senior) (Bristol)

P59 A disappearing act: which side now? Complete resolution of a nodular peri-orbital BCC following incision biopsy

Miss L Carys (Presenter), Mr J Morton (Senior) (Liverpool)

P60 A cross-sectional study of cutaneous squamous cell carcinomas presenting in patients over 90 years of age

Mr S S Sandhu¹ (Presenter), Miss R Zarb Adami², Mr J N Rodrigues³, Mr M Brotherston¹, Mr Z Shariff¹ (Senior) (Sheffield¹, Aylesbury², Oxford³)

P61 - P68 Screen 3

Dr O Smith¹ (Presenter), Dr L Lee-Rodgers², Mr G Ross¹ (Senior) (Manchester¹, London²)

P62 An improved surgical headlight

Dr W Beswick (Presenter), Mr R Kerstein (Senior) (Salisbury)

P63 The Bamboo-Foam-Tape digit: an innovative training model for Kirschner wire fixation of phalanges

Dr E Cochrane (Presenter), Mr J Smith, Mr S Majumder (Senior) (Wakefield)

P64 Head mounted devices in plastic surgery: its applications, limitations and legal pitfalls

Mr W S Khor (Presenter), Mr B Baker, Mr K Amin, Mr J Wong (Senior) (Manchester)

P65 Smartphone use in plastic surgery

Mr N Patel (Presenter), Mr W Rozen, Mr T Vickers, Miss L Khan, Mr V Ramakrishnan (Senior) (Chelmsford)

P66 Innovative use of Laser Speckle Imaging to assess tissue blood flow intraoperatively: preliminary results in free-flap and immediate implant-based breast reconstructions

Miss J Rees-Lee¹ (Presenter), Ms C To¹ (Presenter), Dr R Gush², Dr KGooding¹, Miss R Tillett¹, Mr N Cawrse¹, Mr D Oliver¹, Mr J Palmer¹, Professor A Shore¹, Mr A Wilson¹ (Senior) (Exeter¹, Axminster²)

P67 Extraneural brachial plexus lipomata presenting with thoracic outlet syndrome illustrating anatomy with clinical and radiological correlation

Mr S Dustagheer¹ (Presenter), Mrs N Roberts², Mr D Power¹ (Senior) (Birmingham¹, London²)

P68 Complete upper limb venous thrombosis following brief application of an operative arm tourniquet: a case report

Dr R Ghedia (Presenter), Mr J Dunne, Miss J Steele, Miss S Cerovac (Senior) (London)

P69 Successful treatment of a digital recurrent hyperkeratosis in a full thickness skin graft with a CO₂ laser

Mr M Javed¹ (Presenter), Mr W Norbury², Mr M Murison¹ (Senior) (Swansea¹, USA²)

P70 A role of post-operative negative pressure wound therapy in multi-tissue hand injuries

Dr Y Jin Jeong (Presenter), Dr Y H Kim, Dr B F Seo, Dr H S Shim (Senior), Dr S N Jung, Dr H Kwon, Dr J H Byeon (Korea)

P71 B lymphocyte-induced maturation protein 1 induces allograft tolerance via modulation of T cell development

Mr C Loh (Presenter), Dr A Wang, Dr S J Chen, Dr C H Lin, Professor H K Sytwu, Mr SH Chuang, Mr H C Yu, Professor F C Wei (Senior) (Taiwan)

P72 A rare case of zygomycosis infection in the upper limb: case report and literature review

Miss C McArdle (Presenter) (Senior), Mr A Morritt (Sheffield)

P73 PBNR: percutaneous blunt needle reduction of bony mallet injuries

Mr B Miranda (Presenter), Mr L Murugesan, Mr A Grobbelaar, Ms B Jemec (Senior) (London)

P74 The dorsal distally based flap: a novel approach to the distal interphalyngeal joint

Mr N Pantelides (Presenter), Mr S Iyer (Senior) (Preston)

P75 Posterior interosseous neuropathy as a result of heterotopic ossification: a case report and review of current literature

Mrs H Wohlgemut¹ (Presenter), Dr W S Khor², Mr A Mishra² (Senior) (Manchester¹, Preston²)

P76 First ray polydactyly of the foot: the Newcastle experience

Miss L Wright (Presenter), Miss S Stevenson, Mr P Henman, Miss B Crowley (Senior) (Newcastle upon Tyne)

P77 - P78 Screen 3

P77 The role of selective peripheral neurectomy in the treatment of upper limb spasticity: a systematic review

Miss L Y Yong (Presenter), Dr C H L Wong, Mr M Gaston, Mr W L Lam (Senior) (Edinburgh)

P78 Point of technique - The Rusch® Balloon as a vaginal mould in a revised version of McIndoe vaginoplasty

Dr C Daly (Presenter), Mr K Khan (Senior), Dr J Price (Belfast)

EXHIBITION & SPONSORS





Why would you risk using anything other than Strattice™ Reconstructive Tissue Matrix in your patients for breast reconstruction?


- The most frequently used biological tissue matrix in Europe*
- Over 60 publications documenting its use¹
- Coding, coverage and reimbursement in England²

Contact a LifeCell Business Manager today at www.lifecell.com.

Before use, physicians should review all risk information, which can be found in the Instructions for Use attached to the packaging of each LifeCelI™ Tissue Matrix graft.

- Data on file iData Research Inc.
- LifeCell Publications Analyst literature search, Dec 31 2013.
- 2. NHS Payment by Results Guidance for 2013-14. Gateway ref. 18768.

www.lifecell.com





SPONSORS

GOLD











SPONSORS

SILVER







EXHIBITOR LIST











































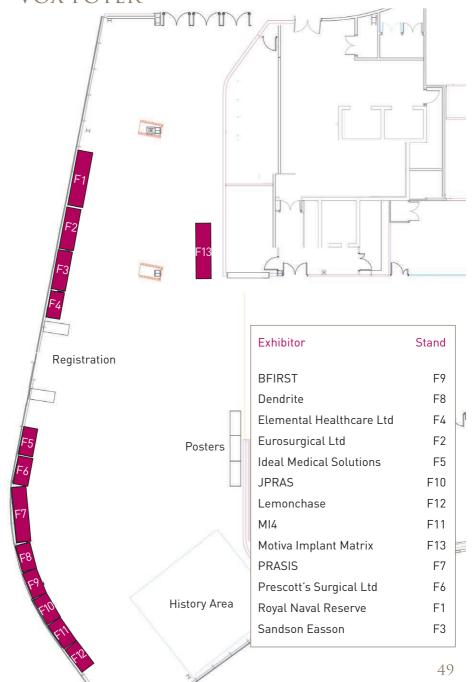




EXHIBITION FLOOR PLAN VOX SUITES 1 & 2



EXHIBITION FLOOR PLAN VOX FOYER



Acelity Stand V12

Address: KCI Holdings UK Ltd, 11 Nimrod Way, East Dorset Trade Park, Ferndown

Industrial Estate, Wimbourne, BH21 7SH

Contact: Celine Howlett - 00353 1 4213907 - celine.howlett@acelity.com

Website: www.acelity.com

Acelity is a global wound care and regenerative medicine company committed to advancing the science of healing and restoring people's lives. Headquartered in San Antonio, Texas, Acelity delivers value through cutting-edge therapies and innovative products that address unmet clinical needs and lead the industry in quality, safety and customer experience. Our passion for our customers and their patients unites Acelity employees around the world.

Allergan Stand V2

Address: 1st Floor, Marlow International, Parkway, Marlow, Bucks, SL7 1YL

Contact: Allergan Customer Services - 0808 238 1500 opt 1

Website: www.allergan.co.uk

Allergan is dedicated to developing meaningful treatments to help people reach their potential. With over 11,100 talented employees in 100 countries, our portfolio includes pharmaceuticals, biologics and medical devices. With 35 years of medical aesthetics experience, Allergan delivers scientific excellence and patient satisfaction through our products, which include:

- JUVÉDERM® and the VYCROSS™ ranges of hyaluronic acid (HA) dermal fillers
- NATRELLE™ collection of breast implants including round and anatomical

Our products are further supported by the Allergan Medical Institute which is dedicated to providing a progressive learning forum for healthcare specialists in the field of aesthetic and reconstructive medicine. It is focused on advancing the scientific knowledge and techniques with the goal of pursuing clinical excellence in patient outcomes.

Avita Medical Europe Ltd

Stand V3

Address: B1 Beech House, Melbourn Science Park, Cambridge Road, Royston, HERTS

SG8 6HB

Contact: Claire Darby, General Manager - 01763 269779 - cs.eu@avitamedical.com

Website: www.avitamedical.com

ReCell® is a unique device enabling clinicians to produce an autologous skin suspension in a simple 30 minute procedure. The autologous suspension generated from the ReCell® device is instantly available and comprises of the patient's cells, together with the signaling factors they express which are integral for normal wound healing. ReCell® has shown to be effective in the treatment of burns, acute and chronic wounds, maxillofacial procedures and for a number of elective aesthetic procedures including scar revision and restoration of pigmentation. Please visit the stand to find out how ReCell® can enhance the aesthetic and functional outcomes of surgical procedures.

BFIRST Stand F9

Contact: info@bfirst.org.uk Website: www.bfirst.org.uk

BFIRST's vision is of a world where surgeons and hospital staff in resource poor countries, have the necessary expertise and have the necessary supplies to be able to perform reconstructive surgery and rehabilitate patients by themselves, without our help, but we have to get the expertise there and make it self-sustaining first!

How?

BFIRST's mission is to train surgeons working in some of the poorest countries in the world by sending BFIRST Consultant Plastic Surgeons and their teams of relevant allied healthcare professionals on regular training trips tailored to the local needs in reconstructive surgery. We aim to make partnerships between units abroad and BFIRST teams, so our training maintains the local relevance and tracks progress.

We have also uniquely built in an assessment of the BFIRST teams by the local surgeons and staff, and we continue to monitor the local surgeons' progress through ISCP based assessment tools.

Why?

Through reconstructive plastic surgery, we aim to release some of the world's most vulnerable children and adults from a state of poverty caused by a deformity or a disability.

You know we can make a huge difference with reconstructive surgery, help us do it! Donate, sign up or spread the word on twitter, Facebook or pigeon post.

CareFusion Stand V1

Address: CareFusion UK, The Crescent, Jays Close, Basingstoke, RG22 4BS

Contact: Customer service: 0800 917 8776 - Uk-customer-service@carefusion.com

Website: www.carefusion.co.uk

Healthcare-associated infections (HAIs) represent a large and growing problem for our healthcare system. CareFusion is uniquely positioned to help hospitals improve safety and reduce cost through our systematic and targeted approach, which combines clinically proven products, HAI surveillance and continuing education to help clinicians reduce the risk of infection.

Dendrite Stand F8

Address: The Hub, Henley-on-Thames, Oxfordshire, RG9 1AY

Contact: Tel - 44 1491 411 288 - info@e-dendrite.com

Website: www.e-dendrite.com

Dendrite Clinical Systems is a specialist supplier of clinical databases, analysis software and consultancy services for hospitals and national registries.

In conjunction with BAPRAS, the British Association of Head and Neck Oncologists, and the Association of Breast Surgery, Dendrite has developed the Cross Specialty UK National Flap Registry.

Please come and visit our exhibition stand to register for the UK National Flap Registry and for a software demonstration.

DP Medical Systems Ltd

Stand V15

Address: 15 A Oakcroft Road, Chessington, Surrey, KT9 1RH

Contact: Christina Pitman - 020 8391 4455 - christinapitman@dpmedicalsys.com

Website: www.dpmedicalsys.com

Elemental Healthcare Ltd

Stand F4

Address: Elemental House, Shefford Park Farm, Great Shefford, Hungerford,

Berkshire, RG17 7ED

Contact: 0844 412 0020 - info@elementalhealthcare.co.uk

Website: www.elementalhealthcare.co.uk

Elemental Healthcare is a leading independent distributor providing innovative solutions in minimally invasive surgery. Elemental's product portfolio is not only at the forefront of the latest developments in surgery but also provides cost effective solutions for a challenged NHS.

SPY fluorescence imaging technology provides surgeons with real-time and precise visualisation of tissue perfusion, leading to improved outcomes and reduced costs without exposing the patient to harmful ionizing radiation or contrast dye toxicity.

IFABond Laparoscopic Glue provides an alternative to quilting, significantly reducing the available area for seroma formation. IFAbond is a pure solution with no additives which takes only a short time to form a strong bond. It is quick and easy to apply and is supplied in a variety of formats to suit the application.

Cellis is a truly biological implant at a sensible price. It is preservative free enabling better integration and reduced issue reaction. Cellis uses non-aggressive purification methods which maintains the dermal integrity. It is easy to use and doesn't require any specialist storage methods or rinsing prior to use.

Eurosurgical Ltd

Stand F2

Contact: Peter Cranstone, Tel +44 (0) 1483 456007, Mobile +44 (0) 7734 994992

Website: www.eurosurgical.co.uk

Eurosurgical Ltd was founded 25 year ago as an Independent UK surgical distribution company for products and devices for plastic, reconstruction, and aesthetic surgery. We supply the international renown Snowden Pencer surgical instruments, complete liposuction and fat-grafting range of cannula in both single-use and re-useable styles, including Aquavage and Lipivage, single-use fat harvesting systems. New products include TIGR Matrix, the world's 1st long-term resorbable matrix for breast reconstruction and AWR. Pelnac a freeze-dried dermal matrix with a silicone for regeneration of dermis. The Silimed range of breast prosthesis and tissue expanders and many other innovative devices. We look forward to welcoming everybody in Birmingham.

Ideal Medical Solutions

Stand F5

Address: South Building, 1 Howard Road, Reigate, Surrey. RH2 7JE

Contact: Andrew Wakeling, 07586 576, Andrew.wakeling@ideal-ms.com /

Alexandra.Ackernley@ideal-ms.com

Website: www.ideal-ms.com

Ideal Medical Solutions has an extensive and comprehensive range of burns, plastics, reconstructive and aesthetic surgery products for the NHS and private sector.

Please visit our stand to find out further information on the following clinically proven products: Matriderm®, Filtron Fat Transfer, Xenoderm and the Keller Funnel 2.

We are currently offering free product evaluations so please visit the stand to arrange your trial.

JPRAS Stand F10

Address: Radarweg 19, 1043 NX Amsterdam, NL

Contact: Carolien van der Zanden, c.zanden@elsevier.com

Website: www.elsevier.com

Elsevier, proud publisher of JPRAS and JPRAS Open, is a world-leading provider of information solutions that enhance the performance of science, health, and technology professionals, empowering them to make better decisions, deliver better care, and sometimes make groundbreaking discoveries that advance the boundaries of knowledge and human progress. Elsevier provides web-based, digital solutions — among them ScienceDirect, Scopus, Elsevier Research Intelligence and ClinicalKey — and publishes nearly 2,200 journals, including The Lancet and Cell, and over 26,000 book titles, including a number of iconic reference works.

Lemonchase Stand F12

Address: The Brewery, Bells Yew Green, Tunbridge Wells, Kent TN3 9BD Contact: 01892 752 305 Fax 01892 752 192 - info@lemonchase.com

Website: www.lemonchase.com

Lemonchase are the exclusive UK distributors of Designs for Vision loupes. Designs for Vision are the number one choice for surgeons worldwide (indeed, they are the choice of over 95% or surgeons in the US and UK). Whether you are

contemplating your first pair or would like advice on any changes to your current pair, Mark Chase would be delighted to see you at their stand, where they are also demonstrating Designs for Vision's outstandingly bright range of Lithium Ion Battery powered LED lights, with up to 12 hours of continual use – and which allow you to move freely around the operating theatre. We will also be demonstating the revolutionary loupes mounted Nanocam allowing you to record all of your surgical procedures. Come and see what you're missing!

Malosa Medical Stand V16

Address: Ashday Works Buisness Park, Elland Road, Elland, HX5 9JB Contact: Kerrie Thompson, +44 (0)870 3000 555, kerrie@malosa.com

Website: www.malosa.com

Malosa Medical are specialist manufacturers of a complete range of singleuse surgical instruments and bespoke procedure packs. Malosa's range includes abdominal and facial liposuction cannula and stainless steel fibreoptic breast-retractors. Malosa are wholly UK owned and operated ensuring exceptional levels of customer service. Pioneers in instrument design, Malosa remain at the forefront of single-use technology and development guaranteeing precision and safety, every time.

Medical Defence Union (MDU)

Stand V14

Address: Medical Defence Union, One Canada Square, London, E14 5GS

Contact: 0800 716 376 - membership@themdu.com

Website: www.themdu.com

The MDU is a not-for-profit organisation wholly dedicated to our members' interests, providing expert guidance, personal support and robust defence in addressing medico-legal issues, complaints and claims. We provide high quality, specialised medico-legal advice, 24 hours a day, 7 days a week.

Our team is led and staffed by doctors with real-life experience of the pressures and challenges faced in practice.

We would be delighted to meet you at our stand and answer any questions you may have about MDU membership.

Mediwound Stand V9

Address: 42 Hayarkon Street, Yavne, Israel 8122745
Contact: Belgium - jan.bonnaerens@mediwound.com,

UK - steve.di-giovanni@mediwound.com

Website: www.mediwound.com

MediWound Ltd. is a biotechnology niche specialty company focused on developing, manufacturing and globally commercializing innovative products that address unmet needs in the fields of severe burn and chronic wound management. MediWound's goal is to provide healthcare professionals and patients with its innovative, burn wound eschar removal agent, NexoBridTM.

NexoBrid™ successfully completed clinical development in hospitalized burn wounds and is approved by the European Medicines Agency. NexoBrid is now available throughout Europe

Mentor Stand V17

Address: Johnson & Johnson Medical Limited, Pinewood Campus, Nine Mile Ride,

Wokingham, Berkshire, $\,$ RG40 3EW

Contact: Tel: +44 (0) 800 973082 Website: www.mentormedical.co.uk

Mentor is a leading, global manufacturer of high quality breast implants for both reconstructive and augmentation procedures. We are committed to the provision of quality products, proven, safe and effective outcomes and differentiated service. This approach is evident in our 25 years dedication and commitment to advance plastic surgery and restore body and life. With a rich history in industry firsts we are delighted to be sponsors at this BAPRAS Winter Scientific Meeting and on behalf of Mentor we wish you all an informative and successful event.

^{*}Sponsors of the Innovation Group Session

Mercian Surgical Supply Ltd

Stand V4

Address: 10 Topaz Business Park, Topaz Way, Bromsgrove, Worcester, B61 OGD Contact: Tel - 0844 879 1133 - Fax - 0844 879 1155 - info@merciansurgical.com

Website: www.merciansurgical.co.uk

Mercian has been established for over 50 years as an independent company with a focus on high Quality Plastic Surgery Instrumentation and a particular interest in the Micro Surgery Reconstructive Surgery field.

The S&T micro surgery Instruments which are supplied by Mercian are know the world over as leaders in the field of micro surgery Instruments and Micro Sutures.

We will be showing at the forthcoming BAPRAS meeting;

- The original Acland micro vessel clamps
- Our new super-fine micro surgery instrument set
- Hand surgery instruments
- Micro sutures
- A complete range of S&T micro surgery instrumentation

MI4 Stand F11

Address: St Thomas Hospital, Westminster Bridge Road, SE1 7EH

Contact: Ms Dhalia Masud - dhalia.masud@gmail.com

As the NHS is changing, surgical training is changing. Increasing pressures on time, resources, efficiency and transparent outcomes have resulted in consultant led care becoming essential and as a result trainees are getting less exposure and direct experience. It is no longer acceptable to expose patients to a trainees' surgical learning curve. A nationwide trainee survey ran by PLASTA in 2015 has identified huge disparities in the exposure to patient and simulation based microsurgical training in different regions in the UK. 98% of the trainees strongly encouraged and supported their unit to have a simulation laboratory. The MI4 microsurgery laboratory and programme is developed as a cost effective, self-sufficient microsurgical simulation training system, which enables trainees to develop skills in a safe environment with minimal burden. The stepwise training programme allows objective assessment using validated laboratory-based tasks.

The programme is designed to accommodate the shift pattern of work, allowing both self-directed and trainer guided learning. With its national role out, we hope that all trainees will have 24/7 access to microsurgical training.

Motiva Implant Matrix

Stand F13

Contact: Ben@belle.org.uk

Website: www.motivaimplants.com

Motiva utilise the latest in manufacturing techniques and the highest quality materials to create what we feel are the finest breast implants on the market. 3D printed moulds allow us to create nano-surfaced implants with capsular contracture rates lower than 1%, 0 double capsules at 5 years and other innovations such as the inclusion of a micro-transponder provide unmatched product traceability. Combined with our other innovative features, our Lloyds of London backed warranty guarantees that you will not be left out of pocket should a complication such as capsular contracture or rupture occur within 10 years. Come and see us to learn more about the Motiva Implant Matrix.

NHS Blood and Transplant, Tissue Services

Stand V18

Address: Estuary Commerce Park, 14 Estuary Banks, Speke, Liverpool, L24 8RB

Contact: 0845 607 6820 - tscustserv@nhsbt.nhs.uk

Website: www.nhsbt.nhs.uk/tissueservices

The Tissue Bank in Liverpool is the largest retrieval and storage facility for human tissue in the UK. As part of the NHS we operate as a not-for-profit organisation with patient safety at our core. We are responsible for the entire supply chain, we co-ordinate, recover, process, and bank tissue. Our unique service offers a wide range of tissue for grafting or transplantation in various specialities: orthopaedics, burns, wound care, ocular, and a bespoke service.

Plastic Surgery Courses [PSC]

Stand V10

Address: 7th Floor - area 4, Queen Elizabeth Hospital Birmingham, Mindelsohn Way,

Edgbaston, Birmingham, B15 2WB

Contact: Kim Matthews - 0121 371 4918 - PSC@uhb.nhs.uk

Website: www.plasticsurgerycourses.co.uk

The Regional Plastic Surgery and Burns Centre at the Queen Elizabeth Hospital Birmingham provides educational events for surgeons and related professionals with an interest in plastic, reconstructive and aesthetic surgery.

Whether you are just starting out in your career or wish to build on your pre-existing knowledge; we run a series of relevant courses here in the centre of the UK.

Courses & Meetings

- FRCS(plast) examination preparation
- NPRAS (Douglas Murray prize meeting)
- Mercian travelling fellowship
- Lipomodelling
- Basic hand injury assessment
- Sentinel lymph node biopsy

PPM Software Ltd

Tel·

E-mail:

Stand V7

Address: PPM Software Limited, The Business Centre, 100 Honey Lane, Waltham

Abbey,Essex, EN9 3BG 01992 655940 Option 2 info@ppmsoftware.com

Website: ppmsoftware.com/

'PPM' - Private Practice Manager is a proven, tried and tested system. Over 2000 consultants cannot be wrong!! and 85% of these are surgeons! 'PPM' is also used by all of the major hospital groups.

For those who are interested in the background to the company, the first installation was at the Derby Nuffield on 4 April 1994. In August 1998 the current PPM Software Limited was formed after attracting major investment. This brought the technical expertise and experience to spread the message throughout the medical community and to develop the product further, into what it has become today, a fully integrated and essential tool to private medical practice.

If you want complete control of your private practice coupled with the knowledge you are in very good company then have a look at what 'PPM' has to offer.

A demonstration is without obligation and totally free so what have you got to lose!

PRASIS Stand F7

Address: 7 Blighs Walk, Sevenoaks, Kent TN13 1DB

Contact: 0845 519 4393 - info@prasis.co.uk

Website: www.prasis.co.uk

PRASIS is the leading provider of professional indemnity services for plastic surgeons. PRASIS provides the security and expertise you require for all aspects of your NHS and private practice. Owned by its members, PRASIS provides assistance with negligence claims, NHS and GMC disciplinary procedures, and any other legal problem arising from professional practice.

Benefits of PRASIS membership:

- Contractual not discretionary indemnity
- 24/7 expert medico-legal advice
- Meets independent sector hospital requirements
- 20 years run off cover

Prescott's Surgical Ltd

Stand F6

Address: 18940 Microscope Way Monument, CO 80132 USA

Contact: Corey Shellenberger

Website: www.surgicalmicroscopes.com

Prescott's Surgical is a wholly owned subsidiary of Prescott's, INC. We were formed in 2015 to provide expert quality refurbished surgical microscopes and surgical microscope service for customers in the United Kingdom and the EEA. We have over 30 years of experience and expertise. Prescott's Inc. was founded in 1985, and, since its inception, the company has focused exclusively on selling and servicing all brands of surgical microscopes, e.g. Zeiss and Leica. Prescott's employs 64 people in the USA, including 35 territory managers, and now we have two specialists in the United Kingdom with expert knowledge of all microsurgical specialties.

Q Medical Technologies Ltd

Stand V11

Address: Unit 1A Summerlands Trading Estate, Endmoor, Kendal, Cumbria, LA8 0FB

UK

Contact: Douglas Black - 01539 561 807

Website: www.qmedical.co.uk

Q Medical technologies Ltd is an independent UK company founded in 2004. The company exclusively distributes a hand-picked range of innovative medical devices. The unique innovative range include: Polytech Microthane Breast Implants, SurgiMend ADM for abdominal and breast reconstruction, Ellman Radio Frequency surgical units, Accuvien vein viewers and pain relieving products.

Raise Healthcare Pvt Ltd

Stand V5

Address: 55 Royal Road, Sutton Coldfield, UK, B72 1SP

 ${\tt Contact:} \quad {\tt enquiries@raisehealthcare.co.uk}$

Website: www.raisehealthcare.co.uk

Raise Healthcare is an exclusive distributor for a range of Biologic Meshes (ADM - Acellular Dermal Matrix) in the UK which are manufactured by MBP GmbH, Germany. Our Products include NATIVE, BRAXON - for breast reconstruction; EGIS - for hernias and soft tissue reinforcement; Pressfit - an innovative first ever ADM Anal Fistula plug with an unique design. BRAXON - an innovative, fist ever Biologic ADM for muscle sparing breast reconstruction which helps in complete coverage of the Breast implant without disturbing the pectoralis muscle.

Regenerys Stand V6

Address: The Innovation Centre 217 Portobello Sheffield S1 4DP

Contact: sue.oliver@regenerys.com
Website: www.regenerys.com

Regenerys is a regenerative medicine company working with adipose tissue for breast reconstruction and plastic surgery. We are HTA and MHRA licenced and are built on solid pillars of quality, regulatory compliance and experienced staff. The leadership team is advised by pre-eminent clinicians.

Royal Naval Reserve

Stand F1

Contact: 03456 04 44 87

Website: royalnavy.mod.uk/careers

We offer the best training, excellent professional development, good pay and conditions, and promotion prospects. If joining the regulars is not for you and you are a qualified medical professional why not join the Royal Naval Reserves and attend one of our 13 Royal Naval Reserve units across the UK.

Sandison Easson Stand F3

Address: Rex Buildings, Wilmslow, Cheshire, SK9 1HY

Contact: 01625 527351

Website: www.sandisoneasson.co.uk

Sandison Easson is an independent firm of chartered accountants with over 35 years' specialist experience of acting exclusively for doctors of medicine. This specialisation gives the firm an exceptional ability to understand the many needs of doctors within the medical profession.

Sandison Easson is one of the largest and leading firms of its kind in the United Kingdom and acts for doctors in almost every city and town in England, Scotland and Wales.

Sebbin Stand V13

Address: St Mary's Court, The Broadway, Amersham, Buckinghamshire, HP7 0UT

Contact: Alison Grayley - (0)1494 590416 - alison.grayley@sebbin.uk

Website: www.sebbin.com

Groupe SEBBIN designs, manufactures and markets silicone implants dedicated for Aesthetic and Reconstructive surgery and has done so for the last 30 years. Product portfolio includes breast implants with more than 400 options in round and anatomical shapes, with smooth, microtextured or textured envelope, tissue expanders of various shapes, gluteal, calf, testicular, facial implants, nasal stents, and custom made implants based on 3D technology as well as single use kits and devices for lipofilling procedures.

Groupe SEBBIN also markets and distributes Meso BioMatrix® an Acellular Peritoneum Matrix designed and developed by DSM specifically for breast

reconstruction. It is a surgical bioscaffold that provides easy handling for surgeons with the strength necessary to reinforce soft tissue.

Groupe SEBBIN is present in near 60 countries through its distribution network and also direct through its subsidiaries in Belgium, Germany, Switzerland and Spain. In June 2015 we launched a new branch in the UK to provide your patients with innovative solutions, whilst delivering a first class service.

Groupe SEBBIN is also committed to education and offers high quality courses at the "Sebbin University" in Zurich.

Do not hesitate to visit our website on www.sebbin.com to obtain more information on our company and its products."

Severn Healthcare

Stand V8

Address: 38 Kingfisher Court, Hambridge Road, Newbury, Berkshire RG14 5SJ

Contact: service@severnhealthcare.com
Website: www.severnhealthcare.com

Severn Healthcare Technologies may be a new company but in many ways it's a re-constructed company. Severn staff have many years of accumulated experience in head & neck and plastic & reconstructive surgical specialities.

Severn's manufacturing partners include Synovis MCA who produce the GEM Coupler Anastomotic Device, Flow Coupler (with integrated 20Hz Doppler) and the GEM microclips/superfine microclips. We also work with BiosCompass, manufacturers of ADCON 1g anti-adhesion gel used in the prevention of fibrotic adhesions which can lead to neurolysis and tenolysis in extremities surgery.

The Severn commitment to the surgical specialities that we serve is to consistently provide gold standard technologies that are being continuously enhanced by innovation and development, industry leading customer service with competent technical support and quality education programmes.

Our ambition is to provide added value in everything that we do, so that our customers have a delightful experience in all their dealings with Severn.

INFORMATION





In the Pursuit of Safety: Breast Implants Manufactured in Germany









Peace of Mind: Unique Breast Implant Insurance Guarantee

www.gmedical.co.uk





Summerlands Trading Estate Endmoor, Kendal, Cumbria LA8 0FB Tel: 0845 194 9284 Email info@gmedical.co.uk

VENUE INFORMATION

The conference takes place at the VOX Conference Centre Resorts World

Main conference roomLecture Room 1Parallel sessionsLecture Room 2

Exhibitions and refreshments Main Foyer and VOX 1/2

Poster presentations and viewing Main Foyer
History of plastic surgery exhibition Main Foyer

Address

The Vox Conference Centre Resorts World Birmingham United Kingdom B40 1NT

http://www.thevoxcentre.co.uk/location

Trade exhibition

The trade exhibition will be available to view throughout the conference in the main foyer and $VOX\ 1/2$.

Catering points

Refreshments and lunch will be served in the main foyer and VOX 1/2, throughout the conference

WiFi

WiFi access is available - the network to connect is called 'Vox free Wi-fi' no password is required.

Cloakroom

There is a cloakroom in the main foyer.

Registration and information desk

The registration and information desk in the main foyer will be open at the following times:

Wednesday 09:00 - 17:00Thursday 08:00 - 17:30Friday 08:00 - 14:30

You can call the registration desk on 07582 277 707 (BAPRAS mobile telephone)

Registration

Registration online is available at the following rates:

Late registration and on the day registration	Whole Meeting	Day Rate
BAPRAS Members: Full, Overseas,	£614	£247
BAPRAS Members: Trainee, Junior, Associate, Affiliate	£266	£127
Non-member consultants	£841	£348
Non-member trainees/other	£500	£209
BAPRAS Members: Honorary/Senior	£130	£50
Researchers and medical students	£130	£50

Offline registration is also available at the event; however the manual registration will incur a 10% increase on the fees stated above. Payment can only be taken by debit/credit card and cheque.

INFORMATION FOR DELEGATES

Taping of sessions

Any videoing, photography and sound recording of the conference sessions is strictly forbidden, without prior written permission from the organising committee.

Certificate of attendance

Your certificate of attendance, including CPD points will be emailed to you after the conference.

Abstracts

Abstracts of all free papers and posters are available to view online - visit bapras.meeting.org.uk/programme

Poster viewing

Poster viewing stations are available in the main foyer.

If you are on the front page... click a number to start viewing the relevant poster. Details of poster numbers can be found in the conference guide. Once you have selected a presentation, to move forwards and backwards through the slides, hover the mouse at the bottom left hand corner of the screen - navigation buttons will appear to allow you to move forwards or backwards through the presentation.

To return to the index page, click the red 'i' button, found in the top right hand corner of every presentation slide.

CPD

The following CPD points have been awarded for this meeting:

Wednesday 25 November 5 points
Thursday 26 November 6.5 points
Friday 27 November 6.5 points
Total 18 points

Delegate Information

Social media

The twitter hashtag for the meeting is #BAPRASWM15

History exhibition

Following the preview of 'A strange new art: the development of plastic surgery in the First World War' at last summer's ESPRAS meeting, we are pleased that this exhibition will be available to view again in the main foyer.

The displays feature original instruments, photographs and books from BAPRAS' Antony Wallace Archive and commemorates the clinicians, technicians and patients whose journey together resulted in the birth of modern plastic surgery.

INFORMATION FOR PRESENTERS

Presenters are reminded to load presentations at least 30 minutes prior to the start of the session that you are speaking in.

The slide loading/speaker ready room is located in Boardroom 3.

All versions of Microsoft PowerPoint are supported. Presentation on Mac is also available, using PowerPoint or Keynote.

Presentations can be supplied in the following formats:

- CD-R or DVD-R
- USB storage devise

Presentation from personal laptop/macbook is not permitted.

FUTURE MEETINGS

BAPRAS Summer Scientific Meeting

Wednesday 29 June – Friday 1 July 2016 Marriott City Centre Hotel, Bristol, UK

BAPRAS Winter Scientific Meeting

Wednesday 23 -25 November 2016, London, UK

SOCIAL EVENTS

Association Dinner: Thursday 26 November

This year's Association Dinner will be held at Birmingham Museum and Art Gallery

Address

Birmingham Museum and Art Gallery Chamberlain Square Birmingham B3 3DH

Tickets

Tickets should have been purchased via the online registration system at £75 each, but please visit the registration desk by lunch time Thursday 26 November at 13:10 as a limited number may still be available.

Schedule

- 19:00 Depart the Vox Conference Centre by coach
- 19:30 Drinks reception
- 20:20 Dinner
- 23:00 Coach to leave the Birmingham Museum journey back to the Vox

Dress Code

Black tie optional


Things to do in Birmingham

The VOX Conference Centre is part of Resorts World Birmingham. Resorts World Birmingham is the UK's first integrated leisure, entertainment resort.

There are a number of facilities available here including bars, restaurants, spa, cinema and shopping.

 $Please\ visit\ www.resortsworldbirming ham.co.uk\ for\ more\ information.$






Atlas of Breast Surgery

D. Wallwiener • S. Becker • U. Veronesi

Key Features:

- Over 200 outstanding high-quality watercolour drawings.
- Edited by internationally renowned experts on breast surgery.
- Modern approach, emphasizing breast-conserving strategies where oncologically feasible and in the best interests of patients.
- Detailed, point-by-point descriptions of routine as well as more complex surgical procedures.
- Comprehensive coverage of aesthetic and reconstructive techniques as well as essential procedures for the diseased breast.

Hardback • £91.00 • October 2015



The Nose—Revision & Reconstruction
A Manual and Casebook

Hans Behrbohm

Key Features:

- Addresses the important topics of psychosomatic problems, psychology, body dysmorphic disorder, patient selection and contraindications, the timing of revision surgery, and wound healing.
- Beautifully illustrated with over 900 full-colour photographs and drawings that help readers visualize every concept.
- Follows the classic principle of learning from mistakes to prevent them from being repeated.

Hardback • £106.50 • October 2015

Find out about Thieme's latest publications in plastic surgery, and receive a 20% discount, at www.thieme.co.uk/bapras2015





British Association of Plastic Reconstructive and Aesthetic Surgeons